

IFB-003-C-2023

VIRGIN ISLANDS WASTE MANAGEMENT AUTHORITY

The Virgin Islands Waste Management Authority is hereby soliciting bids for IFB-003-C-2023 for the 48Z-1 Mini Excavator/ Chevrolet Heavy Duty 4x4 Utility Truck

Interested parties and prospective respondents may request the complete IFB Package for their review from the Authority by submitting a request confirmation email with contact information for the respective company to sdavid@viwma.org and mvante@viwma.org. All questions pertaining to the scope of services to be rendered should be directed to Ms. Sandra David, Director of Procurement and Property and Michael Vante, Contract & Inventory Manager on or before Monday, July 17th, <a href="mailto:2023. Responses to questions will be forwarded in the form of an Addendum to those parties who have confirmed interest by formally requesting the bid package.

Virgin Islands Waste Management Authority Procurement and Property Division 3200 Demarara St. Thomas, VI 00802 Tel: (340) 715-9170

Fax: (340) 715-9179

sdavid@viwma.org or mvante@viwma.org

Bids will be submitted electronically in PDF Format bearing the respective bid number: IFB-003-C-2023 to sdavid@viwma.org and mvante@viwma.org on or before Monday, July 31st, 2023 at 12:00 PM.. Atlantic Standard Time.

The Virgin Islands Waste Management Authority reserves the right to waive any non-substantive informalities, technicalities or irregularities, or reject any or all qualifications and proposals/bids; or to re-advertise for proposals/bids, and to award or refrain from awarding the contract for the work.

Roger E. Merritt, Jr. Executive Director

Virgin Islands Waste Management Authority INVITATION FOR BID

Invitation No: IFB-003-C-2023

Date: Monday, June 26th, 2023

Bids, for the work described herein will be received electronically in PDF format to sdavid@viwma.org, jthomas-blyden@viwma.org, and mvante@viwma.org on or before Monday, July 31st, 2023 at 12:00 p.m. Atlantic Standard Time. Any bid received after the time and date specified shall not be considered.

All questions pertaining to the scope of services to be rendered should be directed to Ms. Sandra David, Director of Procurement and Property on or before Monday, July 17th, 2023. Responses to questions will be forwarded in the form of an Addendum to those parties who have confirmed interest.

Description of Work

48Z-1 Mini Excavator/Chevrolet Heavy Duty 4X4 Utility Truck

Information regarding bidding documents

Bidding documents can be obtained Procurement Division, Virgin Islands Waste Management Authority, 7410 Estate Bovoni, St. Thomas, USVI 00802

All documents contained in the Contract Document book are made a part of this Invitation and by this reference incorporated herein as fully and effectively as if set forth in detail. The bidder's attention is directed to the fact that all applicable municipal ordinances, and the rules and regulations of all authority having jurisdiction over construction of the project shall apply to Contract throughout, and they will be deemed to be included in the Contract the same as though herein written out in full.

Bidders must return the following documents properly executed as required by the appropriate instructions. The documents shall remain bound and returned in the contract document book as received by the bidder from the Department of Procurement

- 1. Invitation for Bids
- 2. Bid Form

PREFERRED BIDDERS

All persons seeking preferred bidder's status must submit a preferred bidder's registration form and a federal W-9 form to VIWMA's Procurement & Property Division and comply with the requirements for preferred bidders pursuant to 31 V.I.C. § 236a, as amended.

Bid Withdrawal

No Bidder will be allowed to withdraw his bid within a period of Sixty (60) calendar days following the date set for the opening thereof.

Right of Rejection

Virgin Islands Waste Management Authority reserves the right to reject any or all bids if deemed to be in the best interest of the Authority.

VIRGIN ISLANDS WASTE MANAGEMENT AUTHORITY 252 Estate Glynn Kingshill St. Croix, VI 00851

48Z-1 Mini Excavator/Chevrolet Heavy Duty 4x4 Utility Truck

U.S. Department of the Interior/Office of Insular Affairs (DOI/OIA) Maintenance Assistance Program (MAP)

The Virgin Islands Waste Management Authority (VIWMA) maintains a complex infrastructure system, which conveys wastewater from the sewers to the wastewater treatment plants for processing to ensure safe effluent discharge into the environment. Speciality equipment is a critical component of the wastewater infrastructure and is required for efficient operation, inspection, and preventative maintenance. When the waste collection system fails, lack of working equipment prolongs the hazardous threats to the environment and affect public health.

The acquisition of JCB Mini Excavators and Chevrolet Heavy Duty 4x4 Utility Truck will greatly enhance VIWMA operational and maintenance efficiency, and will:

- 1. Significantly reduce delays to repairs
- 2. Improve preventative maintenance
- 3. Improve capital upgrades planning and scheduling

The purchase of (for the St. Croix District and St. Thomas/St. John District):

- Two (2) JCB Mini Excavator with all applicable accessories
- Two (2) Chevrolet Heavy Duty 4x4 Utility Truck with accessories to pull trailer mounted Jetter System

The purchase of the above-mentioned items will be funded through the DOI MAP grant (DOI FY 2021 Funding).

JCB Mini Excavator (48Z-1):

The 48Z-1 mini excavator features:

- Tier 4 primary build cab with air conditioning.
- JCB track master plus rubber track 16 inches/fabric suspension high back seat
- Battery isolator/4-way blade system and rotating beacon/mechanical fix thumb & quick coupler 10-inch & 24-inch bucket with teeth also a hammer
- Hanger bracket, hose and 15,000-lbs transporting trailer

Chevrolet 2500HD (Silverado – Double Cab):

The Chevrolet 2500HD features:

- Built durable for carrying heavy payloads/2WD or 4x4
- 6.6L-V8 gasoline engine with a 6-speed automatic heavy-duty transmission/401 horsepower and 464 lb.-ft. of torque
- Heavy duty:
 - a) Suspension package
 - b) Tow package/Advanced Trailering System/17,370 lbs. maximum trailering weight
 - c) Vertical trailering mirrors
- Spray in durable bedliner/plus all the other standard equipment

VIRGIN ISLANDS WASTE MANAGEMENT AUTHORITY 252 Estate Glynn Kingshill St. Croix, VI 00851

In general, the scope consists of:

- 1. Purchase of purchase of two (2) JCB Mini Excavator with all applicable accessories
- 2. Purchase of purchase of two (2) Chevrolet Heavy Duty 4x4 Utility Truck with accessories to pull trailer mounted Jetter System
- 3. Training for the operation of the JCB Mini Excavator operation
- 4. Shipping the JCB Mini Excavators and Chevrolet Heavy Duty 4x4 Utility Trucks to the US Virgin Islands (St. Croix, St. Thomas/St. John)

The technical specifications for the:

- JCB Mini Excavator are attached in JCB-Brochure-4932 (pages 16 18)
- Chevrolet Heavy Duty 4x4 Utility Truck (2022-chev-silverado-hd-ebrochure highlighted "yellow"

The contract scope shall include purchasing of the JCB Mini Excavators and Chevrolet Heavy Duty 4x4 Utility Trucks and all the shipping logistics required to ship them to the US Virgin Islands. The vendor or contractor shall provide:

- a) Cost for items noted in the attached Bid Schedule
- b) Provide all the items listed in Note #5, especially Items "D" thru "F"

Notes:

- 1. The contractor or vendor shall provide cost for each item noted on the bid schedule.
- 2. The contractor or vendor can bid on selected item listed on the bid schedule.
- 3. The contractor or vendor shall provide the shipping cost for the generators being shipped to the US Virgin Islands and provide that cost on the bid schedule.
- 4. The contractor or vendor shall coordinate the shipping logistics required to have the trucks shipped to the US Virgin Islands.
- 5. The contractor or vendor shall provide:
 - a) A manufacturing schedule for the JCB Mini Excavators
 - b) A delivery schedule for the JCB Mini Excavators to the Virgin Islands
 - c) Operating procedures for the JCB Mini Excavators
 - d) Recommended spare parts list for the JCB Mini Excavators including filters (oil, water, fuel, belts, and lubricants)
 - e) Operator training for the JCB Mini Excavators/training and standard operating procedures (SOPs)
 - f) All applicable warranties for the JCB Mini Excavators and Chevrolet Heavy Duty 4x4 Utility Trucks
- 6. The contractor or vendor shall provide adequate packing and crating to minimize any damages to the CCTV JCB Mini Excavators and Chevrolet Heavy Duty 4x4 Utility Trucks.

VIRGIN ISLANDS WASTE MANAGEMENT AUTHORITY

#252 ESTATE GLYNN KINGSHILL, ST. CROIX, V.I.

BID FORM

DATE: February 3, 2023

Purchase JCB 48Z-1 Mini Excavator/Chevrolet Heavy Duty 4x4 Utility Truck (2500HD Silverado -

PROJECT: Double Cab) for St. Croix, St. Thomas/St. John

The purchasing of JCB 48Z-1 Mini Excavators and /Chevrolet Heavy Duty 4x4 Utility Truck (2500HD **PROJECT**

Silverado – Double Cab) and all the shipping logistics required to ship them to St. Croix and St. Thomas/St. **DESCRIPTION:**

John, US Virgin Islands.

LABOR & MATERIALS

#	DESCRIPTION	SIZE / QTY	UNIT	UNIT COST	TOTAL
1	JCB Mini Excavator (48Z-1): The 48Z-1 mini excavator features: Tier 4 primary build cab with air conditioning. JCB track master plus rubber track 16 inches/fabric suspension high back seat Battery isolator/4-way blade system and rotating beacon/mechanical fix thumb & quick coupler 10-inch & 24-inch bucket with teeth also a hammer Hanger bracket, hose and 15,000-lbs transporting trailer	2	EA		
2	Chevrolet 2500HD (Silverado – Double Cab): The Chevrolet 2500HD features: Built durable for carrying heavy payloads/2WD or 4x4 6.6L-V8 gasoline engine with a 6-speed automatic heavy-duty transmission/401 horsepower and 464 lbft. of torque Heavy duty: a)Suspension package b)Tow package/Advanced Trailering System/17,370 lbs. maximum trailering weight c)Vertical trailering mirrors Spray in durable bedliner/plus all the other standard equipment	2	EA		
3	Shipping- JCB Mini Excavator (48Z-1) St. Croix	1	LS		
4	Shipping- JCB Mini Excavator (48Z-1) St. Thomas/St. John	1	LS		
5	Shipping - Chevrolet 2500HD (Silverado – Double Cab): St. Croix	1	LS		
	Shipping - Chevrolet 2500HD (Silverado – Double Cab) St. Thomas/St. John	1	LS		

GRAND TOTAL:

CONTRACTOR:



COMPACT EXCAVATOR | 45z-1/48z-1/55z-1/57c-1

Operating weight: 9,886 lb (4,475 kg) – 12,087 lb (5,483 kg) Net engine power: 48 hp (36 kW)





ATEST ADDITIONS TO OU JCB NEW GENERATION CONTROL, EFFICIENCY, PERFORMANCE, STRENGTH. Control: Industry-leading digital screen technology to tailor and store machine settings. Efficiency: Designed to minimize operating costs. Performance: Greater bucket and dipper tearout, greater dump height and greater lift capacity. **Strength:** The strongest 4-6 ton excavators on the market. ■57 c1 57C-1

NEW GENERATION STRENGTH.

JCB COMPACT EXCAVATORS LEVERAGE THE COMPANY'S 50-PLUS YEARS OF EXCAVATOR MANUFACTURING EXPERIENCE, AND ARE DESIGNED TO EXCEED CUSTOMER EXPECTATIONS FOR STRENGTH AND PERFORMANCE IN A COMPACT MACHINE.




Built to last.

- 1 A simplified, heavy duty H-frame design is enhanced by finite element analysis to create a highly durable undercarriage.
- A sturdy four-plate arm design ensures strength and durability.
- The new generation of JCB 4-6 ton excavators feature 100 percent steel bodywork.

Dig-end durability.

- 4 The optional, heavy-duty swing bracket provides safe routing for excavator hoses and features re-bushable pivots for extended service life.
- A heavy duty boom cylinder guard and optional arm and crowd ram guards provide exceptional protection for critical components.





Quality componentry.

- The cab door folds back to fit within the counterweight length, keeping it out of harms way when open.
- The hydraulic system features "O-Ring Face Seal" (ORFS) hydraulic fittings for optimal seal efficacy.
- High-quality 15.7" (400 mm) rubber tracks, with interlocking links, perform in even the most arduous conditions.


Optional 15.7" (400 mm) or 21.7' (550 mm) steel tracks are pre-drilled to accept rubber pads. Optional Bridgestone GeoGrip™ Road Liner Pads allow individual segments to be replaced as needed.

☐ The JCB 4-6 ton excavators feature the industry's best components, including JCB Diesel by Kohler engines, Nachi and Bosch-Rexroth hydraulic components and Bridgestone tracks.









THE NEW GENERATION OF **JCB COMPACT EXCAVATORS PLACES GREAT EMPHASIS** ON ERGONOMICS. EASE-OF-**USE AND OPERATOR COMFORT, TO BOOST PRODUCTVITY TO NEW**

Comfort and control.

LEVELS.

- 1 The spacious cabs of the new generation of JCB compact excavators are easily accessed via a wide-opening door. Inside, the cabs boast ample storage, a phone tray, stowage net and cup holder, all within easy reach.
- Cabs feature a radio, 12 V phone charger, powerful heater with window demister, and a high-performance air-conditioning system* with eight air vents.
- 3 An innovative rotary controller and easy-touch switches are designed for low-effort, intuitive use.
- 4 The standard-fit, ergonomic, electro-hydraulic dozer control enables smooth and precise grading.
- 5 Alternate quickly between single and doubleacting auxiliary flow with a convenient switch located within the cab.
- * air conditioning optional
- ** 45Z-I available with canopy only









Superior instrumentation.

- The digital screens in the new generation of JCB compact excavators have a simple user interface, customizable home screen and offer useful diagnostic information, all designed to boost productivity.
- 7 For increased safety, the JCB immobilzer eliminates the possibility of an unauthorized start. LiveLink* enables a fleet manager to impose geofencing and other operating restrictions.

Using the remote pin code management system for LiveLink and Immobilizer, the fleet manager can remotely authorize or deny the usage of the machine. Up to 14 individual pin codes can be programmed into the system, to enable individual operator preferences.

Hydraulic flow settings can be programmed and stored for specific attachments.

Service information and machine diagnostics--including service interval countdowns and service alerts--help to effectively manage machine status and plan for scheduled maintenance.

- ☐ Fuel consumption information helps the operator to monitor the efficiency of the machine throughout the application.
- * Refer to the standard and optional equipment table.









NEW GENERATION PERFORMANCE.

THE NEW GENERATION OF JCB COMPACT EXCAVATORS INCLUDE INNOVATIVE DESIGN FEATURES TO IMPROVE VERSATILITY, PERFORMANCE AND PRODUCTIVITY.

Potent performance.

- The new generation of 4-6 ton JCB compact excavators feature a JCB Diesel by Kohler Tier 4 final engine, with diesel oxidation catalyst (DOC), turbocharger and intercooler, delivering 48 hp and 22 l lb-ft of torque at just 2,000 RPM.
- Tracking performance is smooth and precise, enabling exceptional dozer capabilities and fast travel times. Auto kick-down motors adapt automatically to changes in terrain, for improved productivity and less operator fatigue.

Digging down.

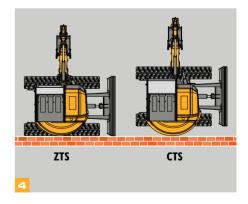
By perfectly matching the excavator boom and arm, JCB offers optimal dig-end geometry. This enables fast cycle times and dipper tearout forces of up to 6,519 lbf, for unmatched productivity.

ZTS or CTS?

The JCB 4-6 ton excavator range includes zero tail swing (ZTS) and conventional tail swing (CTS) machines to suit any application. ZTS offers greater maneuverability within confined job sites, whereas CTS machines offer greater stability, lifting capacity and a larger dig end.









Hydraulic innovation.

- 4 A premium, closed-center hydraulic system enables improved flow sharing for smooth, precise and balanced multi-functioning.
- The programmable twin auxiliary lines provide high and optional low hydraulic flow to operate an array of attachments. Both auxiliary lines are electronically proportional controlled and fully adjustable for optimum attachment control.
- The optional 4-way dozer can be angled right and left. When combined with the dozer float function, this makes leveling and backfilling easy, even on inclines or uneven terrain.

Versatility attached.

- Choose from a range of JCB eco buckets, designed to help save fuel. JCB attachments provide exceptional performance, full warranty compliance and optimal fit and operation.
- An optional factory-fitted hydraulic 'quick coupler' enables faster attachment changes.

A optional tilt/rotate-ready installation enhances productivity and versatility.

The JCB hydraulic quick coupler works with a range of bucket pin centers, and is compatible with attachments from most excavator manufacturers in this weight class.









NEW GENERATION SAFETY.

SAFETY WAS THE FIRST PRIORITY WHEN DESIGNING THE NEW GENERATION OF JCB COMPACT EXCAVATORS. OWNERS, OPERATORS AND OTHERS ON THE WORK SITE WILL BENEFIT FROM A RANGE OF INNOVATIVE JCB SAFETY ENHANCEMENTS.

Maximum protection.

- The cabs on the new generation of JCB excavators are fully ROPS and TOPS compliant. For increased protection, impact protection glass is an available option.
- The unique JCB 2GO system requires two separate inputs, ensuring that the hydraulic system can only be operated when in a safe lockable position.
- Our unique 2GO system ensures your compact excavator hydraulics can only be operated in a safe lockable position via two separate inputs.

As an optional safety feature, hydraulics can only be activated when the operator is seated and the seatbelt is buckled.

- 4 Hose burst check valves (HBCVs) are available for the boom, dozer and arm, with an overload screen display.
- The monitor includes a load monitor with indicator lights ranging from green to red. If the overload point is exceeded, a buzzer sounds and the red indicators flash to warn the operator.











Safely does it.

- 6 A wide frame and low center of gravity enhances stability.
- **Z** Optional work light guards protect vulnerable components during hazardous applications.
- Optional LED lights accommodate the 'follow me home' function. When selected, the lights will remain on for three minutes after the machine is switched off, illuminating the work site so the operator can safely leave.
- The new generation of JCB 4-6 ton compact excavators offer new levels of visibility--with a 70/30 front screen split--for easy, safe trench digging and maneuvering.











NEW GENERATION SERVICE.

JCB COMPACT EXCAVATORS ARE DESIGNED EASY SERVICING, TO ENABLE MAXIMUM PRODUCTIVITY AND MINIMUM DOWNTIME.

At your service.

- 1 Graphite impregnated bronze bushes allow best-in-class, 500-hour greasing intervals.
- An open-frame undercarriage and sloping track legs facilitate easy cleaning.
- Dozer hoses terminate at the bulkhead, for easy replacement when necessary.
- The wide-opening, all-steel hood and external fuel indicator make it easy to fill the tank from ground level. An optional refueling pump with auto-stop reduces spillages and enhances safety.
- E Removing the cab floor is simple and provides access to key components, such as the main control valve spools.
- Anti-slip cast tread plates provide safe access and bodywork protection.

The removable floor mat allows for easy cleaning.

Boom-swing and auxiliary controls are mounted on the joystick, and the track pedals fold up when necessary, to free up floor space.

Hydraulic hoses are color-coded for easy identification.









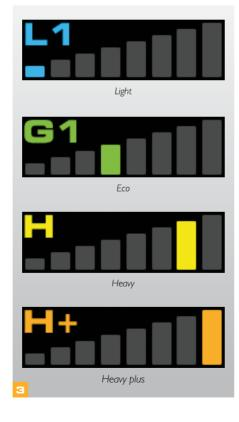


NEW GENERATION EFFICIENCY.

COUNT ON THE NEW GENERATION JCB 48Z-I, 55Z-I AND 57C-I COMPACT EXCAVATORS TO KEEP OPERATING **COSTS TO A MINIMUM.**

Dynamic engine design.

- 1 A below-idle feature reduces engine speed when the operator's armrest is raised, for better fuel economy and lower noise levels.
- Activate 'One-Touch-Idle' by pressing the new rotary controller dial, to quickly reduce engine revs and conserve fuel. Programmable auto idle can also be activated after the controls have been inactive for a period of time.
- 3 Engine speed can be controlled with four different power bands--light, eco, heavy and heavy plus--to easily set to optimum hydraulic flow for the selected attachment.
- 4 The patented, low-pressure return-line circuit further improves fuel efficiency by reducing demand on the hydraulic pump.









LIVELINK, WORK SMARTER.

LiveLink keeps track of each machine's efficiency, so you get the best value for money.



- Manage your fleet anywhere
- Drive down cost
- Improve productivity
- Fuel level and consumption*
- Customized reports by day / week / month

*For machines with electronic engine management system only

LiveLink sends service alerts and diagnostic warnings to ensure your machine's maximum uptime.



- Machine health alerts
- Machine service alerts
- Accurate hours recorded
- Detailed machine history
- Maintenance planning

LiveLink reports machine's exact location, movement and activity offering greater protection against theft.





- Pinpoint machine location
- 24/7 update on your phone/tablet
- Real-time curfew alerts

• Real-time geofence alerts Peace of mind Back-up battery **Machine Servicing** • Tow-away alert **Agreement** JCB



JCB LiveLink

57 c-1

VALUE ADDED.

WHATEVER YOU NEED AND WHEREVER YOU ARE, JCB'S DEPENDABLE NORTH AMERICAN DEALER NETWORK IS HERE TO MAKE SURE YOUR MACHINERY PERFORMS TO ITS FULL POTENTIAL.



JCB Technical Support Service provides instant access to factory expertise, day or night

JCB's Finance team is always on hand to provide fast, flexible, competitive quotes.

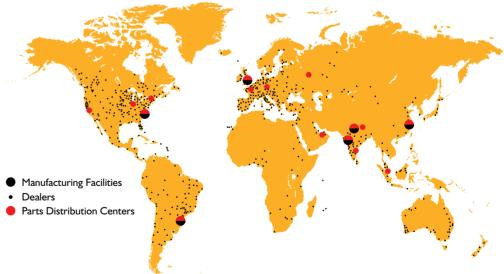
The global network of JCB Parts Centers is a model of efficiency. With 16 regional bases, we can deliver around 95 percent of all parts anywhere in the world within 24 hours. Our genuine JCB parts are designed to work in perfect harmony with your machine for optimum performance and productivity.

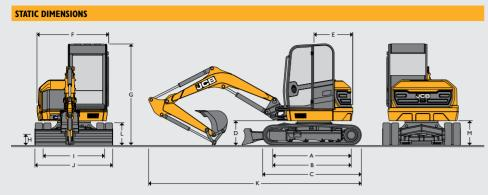


☑ JCB Yellow Shield offers comprehensive extended warranties and service agreements, as well as service-only or repair and maintenance contracts. JCB maintenance teams offer competitive labor rates and no-obligation quotes.

Note: JCB LIVELINK and JCB YELLOW SHIELD may not be available in your region. Please check with your local JCB dealer.







Mad	chine model		45z-ı	48z-ı	55z-ı	57 c-ı			
Α	Sprocket idler centers	ft-in (mm)	6-6 (2,000) 6-5 (1,985)						
В	Track length on ground	ft-in (mm)	6-6 (2,000)						
С	Undercarriage overall length – rubber	ft-in (mm)	8-2 (2,490)						
	Undercarriage overall length – steel	ft-in (mm)	N/A		8-2 (2,490)				
D	Kingpost clearance	ft-in (mm)	2-0 (631)						
Е	Tailswing radius	ft-in (mm)	3-2 (975)	3-3 (1,000)	4-3 (1,300)			
F	Overall width of superstructure	ft-in (mm)	5-11 (1,820)	6-0 (1	,845)			
G	Height over cab	ft-in (mm)		8-4 (2	2,561)				
Н	Ground clearance	ft-in (mm)		1-0 ((300)				
-1	Track gauge	ft-in (mm)		5-1 (,550)				
J	Width over tracks	ft-in (mm)	6-2 (1,900)		6-4 (1,950)				
K	Transport length with standard dipper	ft-in (mm)	17-6 (5,353)	18-1 (5,518)	18-0 (5,495)			
L	Track height	ft-in (mm)	1-10 (560)						
М	Counterweight clearance	ft-in (mm)		2-0 ((618)				

ENGINE		
		Standard
Machine model		45z-ı, <mark>48z-ı,</mark> 55z-ı, 57c-ı
Model		Tier 4 Final KDI 1903
Fuel		Diesel
Cooling		Water cooled
Gross power ISO 14396	hp (kW)	48.3 (36) @ 2,200 RPM
Net power	hp (kW)	44.8 (33.4) @ 2,200 RPM
Gross torque ISO 14396	Nm	225 @ 1,500 RPM
Displacement	сс	1,903
Gradeability	degrees	30
Starter motor	hp (kW)	2.9 (2)
Battery	volt / amps	12V / 75 Ah
Alternator	amps (with A/C)	100

UNDERCARRIAGE								
Machine model		45z-ı	48z-ı	55z-ı	57 c-ı			
No. of top rollers		I						
No. of bottom rollers				4				
Track width rubber (STD)	in (mm)	13.7 (350)		15.7 (400)				
Track width steel	in (mm)	N/A 15.7 (400)						
Ground bearing pressure (400 mm tracks)	psi (kg/cm²)	4.4 (0.32)	4.2 (0.30)	4.9 (0.35)	5.1 (0.36)			
Ground bearing pressure (550 mm tracks)	psi (kg/cm²)	N/A	3.1 (0.22)	3.5 (0.25)	3.7 (0.26)			
Track tensioning		Grease						
Travel speed – low	mph (kph)		1.8	(3)				
Travel speed – high	mph (kph)	2.8 (4.6)						
Tractive effort	lbf (kN)	7,755 (34.5)	8,025 (35.7)	8,565 (38.1)	8,992 (40)			

HYDRAULIC SYSTEM							
Machine model		45z-ı	48 z-ı	55z-ı	57 c₋ı		
Pump	сс		6	3			
Nominal output @ 2000 RPM	gpm (lpm)		33.2	(126)			
Excavator/track main relief pressure	psi (bar)	3,480	3,843	43 (265)			
Slew main relief pressure	psi (bar)		3,133	(216)			
Auxiliary hydraulic pressure (Low)	psi (bar)	3,132 (190)					
Auxiliary hydraulic pressure (High)	psi (bar)		2,755	(190)			
Auxiliary hydraulic flow (Low)	gpm (lpm)		10.6	(40)			
Auxiliary hydraulic flow (High)	gpm (lpm)		23.7	(90)			
Hydraulic pump			Pis	ton			

WEIGHTS								
Machine model		45 z₋ı	48 z-ı	55z-ı	57 c-ı			
Operating weight* (400 mm rubber tracks)	lb (kg)	9,878 (4,481)	10,564 (4,792)	11,830 (5,366)	12,087 (5,483)			
Shipping** weight (400 mm rubber tracks)	lb (kg)	9,605 (4,357)	10,277 (4,662)	11,543 (5,236)	11,801 (5,353)			
With FOGs guard – stage 1	lb (kg)	N/A						
Aircon (includes FOGS guard-stage 1)	lb (kg)	N/A	+ 134	+ 145 (66)				
With steel tracks (400 mm)	lb (kg)	N/A		+ 339				
With steel tracks (550 mm)	lb (kg)	N/A		(+154)				
With Geo grip tracks (400 mm)	lb (kg)	N/A		+ 608				
With 4 way dozer	lb (kg)	N/A	(+276)					
Hydraulic quickhitch installation weight	lb (kg)	N/A	+ 388 (+176)					

- * Operating weight to ISO 6016 including cab, rubber tracks, standard arm, 600 mm bucket, full tanks, and a 165 lb operator.

 * Operating weight with canopy only, 350 mm tracks, 1,450 mm dipper, 600 mm bucket, full tanks, 1/65, lb operator.

 ** Shipping weight to ISO 6016 is mass of the base machine without an operator, with the fuel level at 10% of tank capacity.

 ** Shipping weight with canopy only, base machine without an operator, with the fuel level at 10% of tank capacity.

 (+72.5)

SERVICE CAPACITIES									
Machine model		45z-ı	48z-ı	55z-ı	57 c-ı				
Fuel tank	gallon (litres)	20 (76)							
Engine coolant	gallon (litres)	Tier 4: 2.4 (9.2)							
Engine oil	gallon (litres)	Tier 4: 2.1 (8) max							
Hydraulic system	gallon (litres)		26.4 (100)		29.5 (112)				
Hydraulic tank	gallon (litres)		14.5 (55)		16.4 (62)				

OPERATOR ENVIRONMENT								
Machine model		45z-ı	48 z-ı	57 c-ı				
Cab/canopy height	ft-in (mm)	8-4 (2,551)						
Cab/canopy height with FOGS guard LEVEL I	ft-in (mm)	N/A 8-4 (2,575)						
Cab/canopy length	ft-in (mm)		4-2 (1,291)		4-10 (1,491)			
Cab/canopy width	ft-in (mm)		9-4 (1	,020)				
Door aperture width	ft-in (mm)		1-9 (552)		1-11 (595)			

STANDARD EQUIPMENT

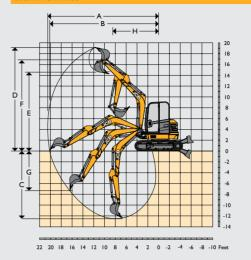
Fully-glazed ROPS & TOPS certified cab. Programmable, intermittent wiper with wash/wipe. Three-speed heater/demister with four adjustable air vents. Color LCD display. Digital clock. Internal lockable toolbox. Cup holder. Coat hook. Stowage net. 12 V accessory socket. Interior light. Full audio/visual warning systems. Auto idle throttle. Below idle system. One touch idle. Four power bands (light, eco, heavy and heavy plus). ISO servo controls with electro-hydraulic dozer lever. Electro-proportional thumb controlled high flow single acting auxiliary. 10 selectable auxiliary flow rates. Joystick-mounted hammer switch. Neutral start. Full control isolation. "2GO" hydraulic isolation. Mid-back suspension seat. Removable floor mat. Beacon-ready kit. Two-speed tracking. Auto-kick down track motors. 15.7" (400 mm) short-pitch rubber tracks. Double element air cleaner. Heavy-duty alternator. Heavy-duty battery. Hydraulic slew braking with disc type park brake. ORFS hydraulics. Color-coded hydraulic hoses. 500-hour dig-end greasing intervals. Heavy-duty boom cylinder guard. Protected boom work light. Quick-release auxiliary couplers. 100% steel bodywork. Dedicated tie down and lifting points. JCB LiveLink.

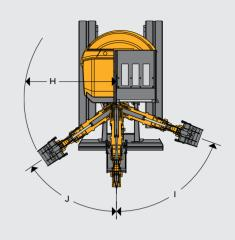
45Z-1 is canopy only – no heater or vents. 350~mm (13.8") rubber tracks. Mid-black vinyl seat. Ram. Guard to boom only.

OPTIONAL EQUIPMENT

Air-conditioning with 8 adjustable air vents. Adjustable sun visor. FOPS guard stage 1. 15.7" (400 mm) or 21.7" (550 mm) steel tracks. 15.7" (400 mm) Geo GripRoad Liner tracks. Fan guards. Battery isolator (standard for EU). High back seat or deluxe heated high back air-suspension seat. Radio installation. Electro-proportional thumb controlled low-flow auxiliary. Hose burst check valve lifting kit (dozer, boom & dipper). Bucket-to-grab change over valve. Mechanical quick coupler. Hydraulic quick hitch. Hydraulic quick hitch-ready pipework. General purpose digging eco bucket. Ditch/grading eco buckets. Hydraulic hammer. Rotating/strobe beacon. Travel alarm. Toolkit. Grease gun and cartridge. Fire extinguisher. Exterior cab-mounted mirrors. Interior mirror. Electric refuelling pump. JCB immobilizer (unique key or keypad system). Dozer float. Four-way angled dozer blade. Dual-pattern controls (ISO/SAE change-over). Thumb-ready dipper. Special paint options. LED or halogen work lights (either, with follow me home function). ROPS & TOPS certified canopy. Tilt/rotate-ready installation. Media socket. Radio ready kit. Work light guards (cab). Arm/crowd ram guards. Rear view angled mirror. Impact protection front screen. Bushed king post. Electronic single/double-acting change over valve. JCB Livelink.

WORKING RANGE





			45	48z-ı	55z-ı	57 c-ı	
	Arm length	ft-in (mm)	4-9 (1	1,450)	5-1 (1,570)	5-11 (1,820)	
	Boom length	ft-in (mm)	8-10 (2,700)	9-4 (2866)		
Α	Maximum digging reach	ft-in (mm)	19-2 (5,846)	20-0 (6,119)	20-6 (6,260)	
В	Maximum digging reach on ground	ft-in (mm)	18-8 (5,714)	19-8 (5,995)	20-1 (6,144)	
С	Maximum digging depth – dozer up	ft-in (mm)	10-10	(3,327)	11-9 (3,606)	12-7 (3,856)	
	Maximum digging depth – dozer down	ft-in (mm)	11-	(3,532)	12-7 (3,843)	13-4 (4,077)	
D	Maximum digging height	ft-in (mm)	17-8 (5,387)	18-6 (5,664)	19-2 (5,846)	
Е	Maximum dump height	ft-in (mm)	13-1 (4,001)	14-0 (4,274)	14-7 (4,456)	
F	Maximum height to dipper nose pivot pin	ft-in (mm)	15-4 (4,679)	16-3 (4,970)	16-10 (5,152)	
G	Maximum vertical wallcut depth	ft-in (mm)	6-5 (1	1,971)	6-8 (2,052)	7-4 (2,254)	
Н	Minimum front swing radius (no offset)	ft-in (mm)	8-6 (2	2,599)	8-7 (2,641)	8-6 (2,608)	
	Minimum front swing radius (fully offset)	ft-in (mm)	6-11 (2,123)	7-1 (2,160)	7-0 (2,155)	
-1	Boom swing left	degrees		7	0		
J	Boom swing right	degrees		5	5		
	Bucket rotation	degrees		18	31		
	Arm rotation	degrees		12	21		
	Bucket tearout	lbf (kN)	8,542	2 (38)	9,442 (42)		
	Arm tearout	lbf (kN)	4,945	5 (22)	6,519 (29)	5,845 (26)	
	Slew speed	rpm		8	.3		

DOZER											
Machine model		45Z-1	48Z-1	55Z-I	57C-I						
Dozer length	ft-in (mm)		3-8 ((1,141)							
Maximum height above ground	ft-in (mm)	nm) I-5 (433)									
Dig depth below ground	ft-in (mm)		1-6	(464)							
Approach angle	degrees		31	(31)							
Width	ft-in (mm)	6-5 (1,962)									
Height	ft-in (mm)	I-3 (400)									

LIFT CAPACITII	LIFT CAPACITIES – 13.78IN (350 MM) RUBBER TRACKS, 106.2IN (2,700 MM) BOOM, 57 IN (1,450 MM) ARM, NO BUCKET. 45Z-I													
Load Point		6'6"			9'10"		13'1"				Capacity at m	aximum reach		
												į,		
Height	Dozer Up	Dozer Down	Over Side	Dozer Up	Dozer Down	Over Side	Dozer Up	Dozer Down	Over Side	Dozer Up	Dozer Down	Over Side	Distance	
ft-in	lbs (kg)	lbs (kg)	lbs (kg)	lbs (kg)	lbs (kg)	lbs (kg)	lbs (kg)	lbs (kg)	lbs (kg)	lbs (kg)	lbs (kg)	lbs (kg)	ft-in (m)	
11-6 (3.5)							1,893 (859)	1,920 (871)	1,268 (575)	1,638 (743)	1,984 (900)	1,116 (506)	13-9 (4.2)	
9-10 (2.77)							1,867 (847)	1,911 (867)	1,252 (568)	1,440 (653)	1,956 (887)	974 (442)	14-9 (4.5)	
8-2 (2.5)				2,205 (1,000)	2,220 (1,007)	2,235 (1,014)	1,960 (889)	2,019 (916)	1,239 (562)	1,349 (612)	1,997 (906)	884 (401)	15-3 (4.7)	
6-7 (20)				2,727 (1,237)	2,765 (1,254)	1,931 (876)	1,704 (773)	2,198 (997)	1,202 (545)	1,221 (554)	2,041 (926)	855 (388)	15-9 (4.8)	
4-11 (1.3)				2,597 (1,178)	3,213 (1,457)	1,817 (824)	1,680 (762)	2,359 (1,070)	1,150 (522)	1,219 (553)	2,048 (929)	825 (374)	16-1 (4)	
3-3 (1.0)				2,530 (1,148)	3,622 (1,643)	1,698 (770)	1,645 (746)	2,478 (1,124)	1,142 (518)	1,206 (547)	2,072 (940)	818 (371)	16-1 (4)	
1-7 (0.5)				2,452 (1,112)	3,840 (1,742)	1,682 (763)	1,656 (751)	2,703 (1,226)	1,224 (555)	1,219 (553)	2,125 (964)	818 (371)	16-1 (4)	
0 (0)	3,741 (1,697)	5,302 (2,405)	2,515 (1,141)	2,090 (948)	3,311 (1,502)	1,644 (746)	1,627 (738)	2,751 (1,248)	1,116 (506)	1,272 (577)	2,154 (977)	858 (389)	15-9 (4.8)	
-1-7 (-0.5)	3,971 (1,801)	5,523 (2,505)	2,716 (1,232)	2,445 (1,109)	4,041 (1,833)	1,607 (729)	1,618 (734)	2,767 (1,255)	1,096 (497)	1,327 (602)	2,198 (997)	904 (410)	15-1 (4.6)	
-3-3 (-1.0)	4,200 (1,905)	5,258 (2,385)	2,862 (1,298)	2,432 (1,103)	3,769 (1,710)	1,592 (722)	1,613 (732)	2,599 (1,179)	1,100 (499)	1,407 (638)	2,051 (930)	974 (442)	14-3 (4.4)	

LIFT CAPACITIES – 400 MM RUBBER TRACKS, 2,700 MM BOOM, 1,450 MM ARM, NO BUCKET. 48Z-I																
Load Point		6'6"		9'10"				13'1"			16'4"			Capacity at ma	aximum reach	
									ļ							
Height	Dozer Up	Dozer Down	Over Side	Dozer Up	Dozer Down	Over Side	Dozer Up	Dozer Down	Over Side	Dozer Up	Dozer Down	Over Side	Dozer Up	Dozer Down	Over Side	Distance
ft-in	lbs (kg)	lbs (kg)	lbs (kg)	lbs (kg)	lbs (kg)	lbs (kg)	lbs (kg)	lbs (kg)	lbs (kg)	lbs (kg)	lbs (kg)	lbs (kg)	ft-in (kg)	lbs (kg)	lbs (kg)	ft-in (m)
13-2 (4.0)													1,856 (842)	1,856 (842)	1,336 (606)	12-9 (3.9)
11-6 (3.5)							1,878 (852)	2,114 (959)	1,283 (582)				1,629 (739)	1,728 (784)	1,105 (501)	14-1 (4.3)
9-10 (2.8)				2,624 (1,190)	2,624 (1,190)	2,033 (922)	1,867 (847)	2,125 (964)	1,272 (577)				1,435 (651)	1,713 (777)	966 (438)	15-1 (4.6)
8-2 (2.3)				2,912 (1,321)	3,179 (1,442)	1,925 (873)	1,834 (832)	2,240 (1,016)	1,243 (564)				1,310 (594)	1,647 (747)	873 (396)	15-9 (4.8)
6-7 (2.0)				2,778 (1,260)	3,790 (1,719)	1,808 (820)	1,790 (812)	2,420 (1,098)	1,203 (546)				1,226 (556)	1,556 (706)	809 (367)	16-3 (4.9)
4-11 (1.3)				2,663 (1,208)	4,297 (1,949)	1,709 (775)	1,742 (790)	2,628 (1,192)	1,157 (525)	1,199 (544)	1,982 (899)	787 (357)	1,182 (536)	1,678 (761)	776 (352)	16-6 (5.0)
3-3 (1.0)				2,588 (1,174)	4,597 (2,085)	1,640 (744)	1,693 (768)	2,822 (1,280)	1,113 (505)	1,182 (536)	2,224 (1,009)	772 (350)	1,160 (526)	1,656 (751)	756 (343)	16-7 (5.0)
1-7 (0.5)				2,546 (1,155)	4,685 (2,125)	1,603 (727)	1,653 (750)	2,970 (1,347)	1,078 (489)	1,168 (530)	1,947 (883)	761 (345)	1,166 (529)	1,790 (812)	758 (344)	16-5 (5.0)
0 (0)				2,531 (1,148)	4,594 (2,084)	1,590 (721)	1,627 (738)	3,040 (1,379)	1,052 (477)				1,199 (544)	1,909 (866)	778 (353)	16-0 (4.8)
-1-7 (-0.5)	4,354 (1,975)	4,354 (1,975)	1,415 (642)	2,535 (1,150)	4,332 (1,965)	1,594 (723)	1,612 (731)	3,009 (1,365)	1,038 (471)				1,265 (574)	2,033 (922)	822 (373)	15-6 (4.7)
-3-3 (-1.0)	5,496 (2,493)	5,498 (2,494)	1,425 (646)	2,560 (1,161)	3,871 (1,756)	1,616 (733)	1,614 (732)	2,840 (1,288)	1,041 (472)				1,385 (628)	2,187 (992)	899 (408)	14-8 (4.5)
-4-11 (-1.3)	5,549 (2,517)	6,408 (2,907)	1,444 (655)	2,610 (1,184)	3,086 (1,400)	1,660 (753)	1,638 (743)	2,403 (1,090)	1,065 (483)				1,587 (720)	2,224 (1,009)	1,034 (469)	13-5 (4.1)
-6-7 (-2.0)	5,002 (2,269)	5,002 (2,269)	1,476 (670)										1,980 (898)	2,112 (958)	1,290 (585)	11-9 (3.6)
-8-2 (-2.5)													1,662 (754)	1,662 (754)	1,662 (754)	9-3 (2.8)



LIFT CAPACITII	LIFT CAPACITIES – 15.75 IN (400 MM) RUBBER TRACKS, 112.8 IN (2,866 MM) BOOM, 61.81N (1570 MM) ARM, NO BUCKET															
Load Point		6'6"			9'10"			13'1"			16'4"			Capacity at ma	aximum reach	
									₿						ļ.	
Height	Dozer Up	Dozer Down	Over Side	Dozer Up	Dozer Down	Over Side	Dozer Up	Dozer Down	Over Side	Dozer Up	Dozer Down	Over Side	Dozer Up	Dozer Down	Over Side	Distance
ft-in (m)	lbs (kg)	lbs (kg)	lbs (kg)	lbs (kg)	lbs (kg)	lbs (kg)	lbs (kg)	lbs (kg)	lbs (kg)	lbs (kg)	lbs (kg)	lbs (kg)	ft-in (kg)	lbs (kg)	lbs (kg)	ft-in (m)
14-9 (4.5)													2,425 (1,100)	2,425 (1,100)	1,799 (816)	12-3 (3.7)
13-2 (4.0)							2,335 (1,059)	2,989 (1,356)	1,627 (738)				2,070 (939)	2,152 (976)	1,356 (615)	13-9 (4.2)
11-6 (3.5)							2,337 (1,060)	2,915 (1,322)	1,629 (739)				1,779 (807)	1,995 (905)	1,228 (557)	15-2 (4.6)
9-10 (2.8)							2,313 (1,049)	3,016 (1,368)	1,607 (729)				1,598 (725)	1,916 (869)	1,096 (497)	16-1 (4.8)
8-2 (2.5)				3,706 (1,681)	3,871 (1,756)	2,518 (1,142)	2,271 (1,030)	3,232 (1,466)	1,570 (712)	1,548 (702)	2,822 (1,280)	1,058 (480)	1,479 (671)	1,894 (859)	1,008 (457)	16-7 (4.9)
6-7 (2.0)				3,563 (1,616)	4,720 (2,141)	2,392 (1,085)	2,218 (1,006)	3,521 (1,597)	1,521 (690)	1,530 (694)	3,031 (1,375)	1,043 (473)	1,402 (636)	1,942 (881)	780 (354)	17-2 (5.2)
4-11 (1.2)				3,408 (1,546)	5,609 (2,544)	2,255 (1,023)	2,158 (979)	3,832 (1,738)	1,466 (665)	1,508 (684)	3,132 (1,421)	1,021 (463)	1,358 (616)	2,006 (910)	913 (414)	17-4 (5.3)
3-3 (1.0)				3,278 (1,487)	6,310 (2,862)	2,141 (971)	2,103 (954)	4,114 (1,866)	1,415 (642)	1,484 (673)	3,208 (1,455)	999 (453)	1,334 (605)	1,969 (893)	893 (405)	17-5 (5.3)
1-7 (0.5)				3,192 (1,448)	6,684 (3,032)	2,066 (937)	2,055 (932)	4,321 (1,960)	1,371 (622)	1,464 (664)	3,254 (1,476)	979 (444)	1,340 (608)	2,167 (983)	895 (406)	17-3 (5.2)
0 (0)				3,144 (1,426)	6,759 (3,066)	2,022 (917)	2,122 (963)	4,416 (2,003)	1,340 (608)	1,448 (657)	3,228 (1,464)	966 (438)	1,371 (622)	2,249 (1,020)	913 (414)	17-0 (5.1)
-1-7 (-0.5)	5,192 (2,355)	5,192 (2,355)	3,887 (1,763)	3,122 (1,416)	6,596 (2,992)	2,004 (909)	2,000 (907)	4,381 (1,987)	1,321 (599)	1,444 (655)	2,723 (1,235)	961 (436)	1,437 (652)	2,509 (1,138)	957 (434)	16-4 (4.9)
-3-3 (-1.0)	6,720 (3,048)	7,368 (3,342)	3,904 (1,771)	3,122 (1,416)	6,230 (2,826)	2,004 (909)	1,993 (904)	4,182 (1,897)	1,316 (597)				1,545 (701)	2,679 (1,215)	1,029 (467)	15-6 (4.7)
-4-11 (-1.2)	6,766 (3,069)	9,035 (4,098)	3,940 (1,787)	3,139 (1,424)	5,644 (2,560)	2,017 (915)	2,004 (909)	3,761 (1,706)	1,325 (601)				1,728 (784)	2,956 (1,341)	1,173 (532)	14-5 (4.4)
-6-7 (-2.0)	6,843 (3,104)	7,491 (3,398)	3,999 (1,814)	3,177 (1,441)	4,758 (2,158)	2,053 (931)	2,048 (929)	2,842 (1,289)	1,356 (615)				2,041 (926)	2,815 (1,277)	1,362 (618)	13-1 (3.9)
-8-2 (-2.5)	5,146 (2,334)	5,146 (2,334)	4,096 (1,858)	3,252 (1,475)	3,305 (1,499)	2,116 (960)							2,458 (1,115)	2,458 (1,115)	1,786 (810)	11-1 (3.4)

LIFT CAPACITI	LIFT CAPACITIES – 15.75 IN (400 MM) RUBBER TRACKS, 112.8 IN (2,866 MM) BOOM, 71.61N (1820 MM) ARM, NO BUCKET 57C-1															
Load Point		6'6"			9' 10"			13'1"			16'4"			Capacity at m	aximum reach	
Height	Dozer Up	Dozer Down	Over Side	Dozer Up	Dozer Down	Over Side	Dozer Up	Dozer Down	Over Side	Dozer Up	Dozer Down	Over Side	Dozer Up	Dozer Down	Over Side	Distance
ft-in (m)	lbs (kg)	lbs (kg)	lbs (kg)	lbs (kg)	lbs (kg)	lbs (kg)	lbs (kg)	lbs (kg)	lbs (kg)	lbs (kg)	lbs (kg)	lbs (kg)	ft-in (kg)	lbs (kg)	lbs (kg)	ft-in (m)
14-9 (4.5)							2,033 (922)	2,033 (922)	1,984 (900)				1,949 (884)	1,949 (884)	1,949 (884)	13-1 (3.9)
13-2 (4.0)							2,659 (1,206)	2,659 (1,206)	2,022 (917)				1,821 (826)	1,821 (826)	1,649 (748)	14-7 (4.5)
11-6 (3.5)							2,628 (1,192)	2,628 (1,192)	2,019 (916)				1,706 (774)	1,706 (774)	1,444 (655)	15-9 (4.8)
9-10 (2.8)							2,736 (1,241)	2,736 (1,241)	1,995 (905)	1,876 (851)	2,317 (1,051)	1,354 (614)	1,660 (753)	1,660 (753)	1,312 (595)	16-7 (5.0)
8-2 (2.5)							2,712 (1,230)	2,943 (1,335)	1,958 (888)	1,870 (848)	2,762 (1,253)	1,347 (611)	1,819 (825)	2,692 (1,221)	1,310 (594)	17-3 (5.3)
6-7 (2.0)				4,065 (1,844)	4,065 (1,844)	2,923 (1,326)	2,627 (1,192)	3,221 (1,461)	1,907 (865)	1,850 (839)	2,840 (1,288)	1,329 (603)	1,576 (715)	1,576 (715)	1,157 (525)	17-8 (5.2)
4-11 (1.2)				4,107 (1,863)	4,896 (2,221)	2,848 (1,292)	2,595 (1,177)	3,527 (1,600)	1,852 (840)	1,823 (827)	2,943 (1,335)	1,305 (592)	1,579 (716)	1,695 (769)	1,124 (510)	17-10 (5.4)
3-3 (1.0)				3,966 (1,799)	5,631 (2,554)	2,723 (1,235)	2,535 (1,150)	3,823 (1,734)	1,797 (815)	1,797 (815)	3,045 (1,381)	1,281 (581)	1,554 (705)	1,658 (752)	1,105 (501)	17-11 (5.2)
I-7 (0.5)				3,856 (1,749)	6,129 (2,780)	2,626 (1,191)	2,482 (1,126)	4,057 (1,840)	1,748 (793)	1,773 (804)	3,120 (1,415)	1,257 (570)	1,559 (707)	1,709 (775)	1,105 (501)	17-10 (5.2)
0 (0)				3,144 (1,426)	6,759 (3,066)	2,022 (917)	2,122 (963)	4,416 (2,003)	1,340 (608)	1,448 (657)	3,228 (1,464)	966 (438)	1,371 (622)	2,249 (1,020)	913 (414)	17-6 (5.3)
-1-7 (-0.5)				3,785 (1,717)	6,356 (2,883)	2,564 (1,163)	2,441 (1,107)	4,200 (1,905)	1,709 (775)	1,755 (796)	3,137 (1,423)	1,239 (562)	1,594 (723)	1,845 (837)	1,127 (511)	16-11 (4.9)
-3-3 (-1.0)	5,280 (2,395)	5,280 (2,395)	5,280 (2,395)	3,748 (1,700)	6,347 (2,879)	2,531 (1,148)	2,412 (1,094)	4,228 (1,918)	1,684 (764)	1,744 (791)	3,056 (1,386)	1,230 (558)	1,660 (753)	2,030 (921)	1,173 (532)	16-3 (4.9)
-4-11 (-1.2)	7,039 (3,193)	7,039 (3,193)	7,039 (3,193)	3,735 (1,694)	6,124 (2,778)	2,520 (1,143)	2,399 (1,088)	4,116 (1,867)	1,671 (758)				1,768 (802)	2,176 (987)	1,248 (566)	15-3 (4.6)
-6-7 (-2.0)	7,968 (3,614)	8,516 (3,863)	8,516 (3,863)	3,741 (1,697)	5,692 (2,582)	2,526 (1,146)	2,403 (1,090)	3,823 (1,734)	1,673 (759)				1,947 (883)	2,176 (987)	1,373 (623)	13-11 (3.9)
-8-2 (-2.5)	8,038 (3,646)	8,135 (3,690)	8,135 (3,690)	3,770 (1,710)	5,004 (2,270)	2,551 (1,157)	2,427 (1,101)	3,225 (1,463)	1,698 (770)				2,238 (1,015)	2,176 (987)	1,574 (714)	12-1 (3.7)
- 9-10	3,437*	3,437*	3,437*										1,947*	1,947*	1,947*	9-6







ONE COMPANY, MORE THAN 300 MACHINES.

Your nearest JCB Dealer

Compact Excavator 45z-1/48z-1/55z-1/57c-1

Operating weight: 9,886 lb (4,475 kg) – 12,087 lb (5,483 kg) Net engine power: 48 hp (36 kW)

JCB North American

2000 Bamford Blvd., Pooler, Georgia, 31322 Tel: (912) 447-2000 Download the very latest information on this product range at www.jcb.com

JCB inc. All rights reserved. No part of this publication may be reproduced, stored in a retrieval system, or transmitted in any form or by any other means, electronic, mechanical, photocopying or otherwise, without prior permission from JCB inc. All references in this publication to operating weights, sizes, capacities and other performance measurements are application. Guidance and advice should always be sought from your JCB Dealer. JCB reserves the right to change specifications without notice. Illustrations and specifications shown may include optional equipment and accessories. The JCB logo is a registered trademark of J C Bamford Excavators Ltd.















SILVERADO HD

THE STRONGEST, MOST CAPABLE SILVERADO HD EVER.

That's a bold statement, especially when you consider the heavy-duty strength and capability Silverado HD has displayed for decades.

It's also true. Silverado HD has powertrain options that don't know the meaning of the word "quit." Then there's the ability to pull up to 36,000 lbs! (18,500 lbs. as shown), with standard and available trailering features that provide confidence every time you hitch up. And don't forget the highly functional Durabed, plus the new available Multi-Flex Tailgate with six different functions designed to help you load, unload and access the cargo bed more easily.

Silverado HD is as capable as they come.



2500 HD Crew Cab Standard Bed LTZ 4x4 in Northsky Blue Metallic with available Duramax* 6.6L Turbo-Diesel V8 engine, additional available features and dealer-installed 4-inch chrome assist steps from Chevrolet Accessories?

1 Requires Silverado 3500 HD Regular Cab WT 2WD DRW with available Duramax 6.6L Turbo-Diesel V8 engine, Max Trailering Package and gooseneck hitch. Maximum trailering ratings are intended for comparison purposes only. Before you buy a vehicle or use it for trailering, carefully review the Trailering section of the Owner's Manual. The trailering capacity of your specific vehicle may vary. The weight of passengers, cargo and options or accessories may reduce the amount you can trailer. 2 Chevrolet Accessories are dealer-installed and covered by the GM 3-year/36,000-mile (whichever comes first) New Vehicle Limited Warranty when ordered with your new Silverado. See your dealer for details.

SILVERADO HD AT A GLANCE.


- Five models: WT, Custom, LT, LTZ and High Country
- 2WD or 4x4 available on all models
- 6.6L V8 gas engine and 6-speed transmission: 401 horsepower and 464 lb.-ft. of torque
- Available Duramax 6.6L Turbo-Diesel V8 engine and Allison® 10-speed transmission:
 - 445 horsepower and 910 lb.-ft. of torque
- 7,442 lbs. of maximum payload1
- 36,000 lbs. maximum trailering weight^{2,3} with available diesel engine
- Every Silverado HD Dually paired with the available Duramax 6.6L V8 can pull over 30,000 lbs.
- 17,370 lbs. maximum trailering weight^{3,4} with gas engine
- Available Advanced Trailering System with an In-Vehicle App⁵ and myChevrolet Mobile App⁵
- 8 available cameras provide up to 15 unique views6
- Durabed with 12 standard tie-downs
- Cargo volume:⁷

Standard Bed: 69.6 cu. ft. Long Bed: 83.5 cu. ft.

- Multi-Flex Tailgate with 6 different functions available on all models
- Available segment-exclusive power-up/-down tailgate



Available Multi-Flex Tailgate.



Available Rear Side View (Turn Signal Activated). See page 9 for more camera views.

1 Requires Silverado 3500 HD Regular Cab Long Bed 2WD DRW. These maximum payload ratings are intended for comparison purposes only. Before you buy a vehicle or use it to haul people or cargo, carefully review the Vehicle Loading section of the Owner's Manual and check the carrying capacity of your specific vehicle on the label on the inside of the driver door jamb. 2 Requires Silverado 3500 HD Regular Cab WT 2WD DRW with available Duramax 6.6L Turbo-Diesel V8 engine, Max Trailering Package and gooseneck hitch. 3 Maximum trailering ratings are intended for comparison purposes only. Before you buy a vehicle or use it for trailering, carefully review the Trailering section of the Owner's Manual. The trailering capacity of your specific vehicle may vary. The weight of passengers, cargo and options or accessories may reduce the amount you can trailer. 4 Requires Silverado 2500 HD Regular Cab Long Bed with 17" wheels and available fifth-wheel/gooseneck hitch. 5 App functionality and features vary with vehicle equipment and trim level. Data connection may be required. Some features require active service plan and working electrical system. User terms and limitations apply. 6 Safety or driver assistance features are no substitute for the driver's responsibility to operate the vehicle in a safe manner. Read the vehicle Owner's Manual for important feature limitations and information. Some camera views require available accessory camera and installation. Not compatible with all trailers. See your dealer for details. 7 Cargo and load capacity limited by weight and distribution.

FIVE MODELS TO CHOOSE FROM.

Strength and capability are standard. From there, you get to decide which Silverado HD is right for you.







WT

Pick a job. Any job.

- · Heavy-duty air filter with air filtration monitoring
- External engine and transmission oil coolers
- Trailering Package
- Automatic locking rear differential
- · Fully boxed high-strength steel frame
- Durabed with 12 standard tie-downs
- Integrated BedSteps and CornerStep rear bumper
- Cargo area lighting
- Vertical trailering mirrors
- Available Multi-Flex Tailgate
- Durable vinyl or available cloth seats and a rubberized-vinyl floor for easy cleanup
- Rear Vision Camera¹
- Available Bed View Camera¹
- Available WT Safety Package
- Available WT Convenience Package

CUSTOM (2500 HD ONLY)

Hardworking. Good-looking.

- Available on Double Cab and Crew Cab models
- 20-inch machined-aluminum wheels with all-terrain tires
- Power-adjustable vertical trailering mirrors with heated upper glass and integrated turn signal indicators
- Available Multi-Flex Tailgate
- Cloth seating surfaces
- Power windows and door locks
- Remote Keyless Entry
- Available remote vehicle starter system
- Available Bed View Camera¹
- Available <u>Custom Value Package</u>
- Available Safety Confidence Package

LT

Classic appeal. Complete capability.

- · Power lock and release EZ Lift tailgate
- Cloth seating surfaces or available leather-appointed seating surfaces
- 8-inch diagonal color touch-screen display
- Available Multi-Flex Tailgate
- Available 20-inch aluminum wheels
- Available 120-volt bed-mounted outlet
- Available roof marker lamps
- Available fog lamps
- Available Convenience Package
- · Available Safety Package
- Available All Star Edition
- Available <u>Z71 Off-Road and Protection Package</u>
- Available <u>Duramax and Appearance Package</u>

Available Special Editions

Midnight Edition

Z71 Sport Edition

Z71 Chrome Sport Edition

FIVE MODELS TO CHOOSE FROM.

Strength and capability are standard. From there, you get to decide which Silverado HD is right for you.





LTZ

Premium style. Hardworking substance.

- Advanced Trailering System
- Hitch Guidance with Hitch View1
- LED headlamps, taillamps, daytime running lamps and fog lamps
- Available power-up/-down tailgate or Multi-Flex Tailgate
- Available Bed View Camera¹
- Keyless Open and Start
- 10-way power adjusters for driver and front outboard passenger seats
- Perforated leather-appointed front seats

- Memory for power driver seat and exterior mirror settings
- Available <u>Safety Package</u>
- Available Technology Package

Available Special Editions

Midnight Edition

Z71 Sport Edition

Z71 Chrome Sport Edition

Carhartt® Edition²

HIGH COUNTRY

The perfect combination of luxury and capability.

- Advanced Trailering System
- Hitch Guidance with Hitch View1
- · Chrome and bronze grille
- 20-inch polished-aluminum wheels
- 6-inch chrome assist steps or available power-retractable assist steps
- Power-up/-down tailgate or available Multi-Flex Tailgate
- Bed View Camera1
- LED cargo area lighting
- Keyless Open and Start

- Leather seating surfaces
- Unique Jet Black/Umber or Jet Black interior
- HD Surround Vision¹
- Bose premium 7-speaker sound system
- SiriusXM® with 360L³ 3-month trial
- Rear Cross Traffic Alert¹ and Lane Change Alert with Side Blind Zone Alert¹
- · Available Safety Package II
- Available High Country Deluxe

1 Safety or driver assistance features are no substitute for the driver's responsibility to operate the vehicle in a safe manner. Read the vehicle Owner's Manual for important feature limitations and information. 2 2500 HD Crew Cab only. 3 If you decide to continue service after your trial, your selected subscription plan will automatically renew thereafter. You will be charged at then-current rates. Fees and taxes apply. To cancel you must call SiriusXM at 1-866-635-2349. See SiriusXM Customer Agreement for complete terms at siriusxm.com. All fees and programming subject to change. Certain features require a SiriusXM subscription and the Chevrolet Connected Access plan. See siriusxm.com and onstar.com for details and limitations.

MODEL AVAILABILITY

AVAILABLE – NOT AVAILABLE

REGULAR CAB - LONG BED



TRIM	2500 HD	3500 HD SRW	3500 HD DRW	STANDARD ENGINE	AVAILABLE ENGINE	2WD	4x4
WT	•	•	•	6.6L V8 gas	Duramax 6.6L V8	•	•
LT	•	•	•	6.6L V8 gas	Duramax 6.6L V8	•	•

DOUBLE CAB - STANDARD BED



TRIM	2500 HD	3500 HD SRW	3500 HD DRW	STANDARD ENGINE	AVAILABLE ENGINE	2WD	4x <mark>4</mark>
WT	•	-	-	6.6L V8 gas	Duramax 6.6L V8	•	•
Custom	•	-	_	6.6L V8 gas	Duramax 6.6L V8	•	•
LT	•	_	_	6.6L V8 gas	Duramax 6.6L V8	•	•
LTZ	•	-	_	6.6L V8 gas	Duramax 6.6L V8	•	•

DOUBLE CAB - LONG BED



TRIM	2500 HD	3500 HD SRW	3500 HD DRW	STANDARD ENGINE	AVAILABLE ENGINE	2WD	4x4
WT	•	•	•	6.6L V8 gas	Duramax 6.6L V8	•	•
Custom	•	-	_	6.6L V8 gas	Duramax 6.6L V8	•	•
LT	•	•	•	6.6L V8 gas	Duramax 6.6L V8	•	•
LTZ	•	_	_	6.6L V8 gas	Duramax 6.6L V8	•	•

CREW CAB - STANDARD BED



TRIM	2500 HD	3500 HD SRW	3500 HD DRW	STANDARD ENGINE	AVAILABLE ENGINE	2WD	4x4
WT	•	•	_	6.6L V8 gas	Duramax 6.6L V8	•	•
Custom	•	_	_	6.6L V8 gas	Duramax 6.6L V8	•	•
LT	•	•	_	6.6L V8 gas	Duramax 6.6L V8	•	•
LTZ	•	•	_	6.6L V8 gas	Duramax 6.6L V8	•	•
High Country	•	•	_	6.6L V8 gas	Duramax 6.6L V8	_	•

CREW CAB - LONG BED



TRIM	2500 HD	3500 HD SRW	3500 HD DRW	STANDARD ENGINE	AVAILABLE ENGINE	2WD	4x4
WT	•	•	•	6.6L V8 gas	Duramax 6.6L V8	•	•
Custom	•	-	_	6.6L V8 gas	Duramax 6.6L V8	•	•
LT	•	•	•	6.6L V8 gas	Duramax 6.6L V8	•	•
LTZ	•	•	•	6.6L V8 gas	Duramax 6.6L V8	•	•
High Country	y •	•	•	6.6L V8 gas	Duramax 6.6L V8	_	•

ENGINE SPECIFICATIONS





6.6L V8 GAS Standard on all 2500 HD and 3500 HD models.

Heavy-duty 6-speed automatic transmission

401 hp @ 5200 rpm

464 lb.-ft. of torque @ 4000 rpm

Displacement: 6564 cc (400 cu. in.)

Bore and stroke: 103.25 mm x 98 mm (4.06 in. x 3.86 in.)

Compression ratio: 10.75:1

Block: Cast-iron with nodular iron main caps

Cylinder head: Cast-aluminum

Valvetrain: Overhead valve with Variable Valve Timing (VVT)

Fuel delivery: Direct Injection

Recommended fuel: Regular unleaded or E85

DURAMAX 6.6L TURBO-DIESEL V8 Available on 2500 HD and 3500 HD models.

Allison® 10-speed automatic transmission

445 hp @ 2800 rpm

910 lb.-ft. of torque @ 1600 rpm

Displacement: 6619 cc (403 cu. in.)

Bore and stroke: 103 mm x 99 mm (4.05 in. x 3.89 in.)

Compression ratio: 16.0:1

Block: Cast-iron

Cylinder head: Cast-aluminum

Valvetrain: Overhead valve with 4 valves per cylinder

Fuel delivery: Direct Injection with high-pressure common rail

Recommended fuel: Ultra-low-sulfur diesel

A COMPLETE TOWING TOOL KIT.

Silverado HD offers advanced towing tech to give you peace of mind when you're pulling a heavy load.

- Standard Trailering Package includes a trailer hitch with a 2.5-inch receiver and a 2-inch insert, a 7-pin wiring connector and Hitch Guidance¹
- Vertical trailering mirrors are standard on all trims
- Additional standard features include StabiliTrak® with Electronic Trailer Sway Control and Hill Start Assist, Tow/Haul mode and Auto Grade Braking
- Optimized cargo bed rail height allows clearance for fifth-wheel and gooseneck trailers
- Integrated BedSteps enable easy access to the front of the bed, even with a fifth-wheel or gooseneck trailer hitched
- Industry-first Trailering Information Label located on the driver-side door jamb provides vehicle-specific information along with vital towing capabilities
- The available Advanced Trailering System with an In-Vehicle App² offers customized trailer profiles, pre-departure checklists, trailer lighting diagnostics, a Trailer Tire Pressure Monitoring System³ module, and the ability to create and sync trailer profiles with the myChevrolet Mobile App⁴
- Additional available features include Trailer Theft Alert, Electric Parking Brake hookup assist and Brake Gain Memory on the integrated trailer brake controller



Optimized cargo bed rail height.



Available Advanced Trailering System.

Trailering Guide >

1 Safety or driver assistance features are no substitute for the driver's responsibility to operate the vehicle in a safe manner. Read the vehicle Owner's Manual for important feature limitations and information. 2 App functionality and features vary with vehicle equipment and trim level. Data connection may be required. Some features require active service plan and working electrical system. User terms and limitations apply. 3 Requires available Trailer Tire Pressure Monitor Sensors. 4 Available on select Apple and Android devices. Service availability, features and functionality vary by vehicle, vehicle equipment, trim level, device and the plan you are enrolled in. Some features may require a working electrical system. User terms apply. Device data connection required. Visit onstar.com for details and limitations.

CAMERA VIEWS TO HELP YOU TOW WITH CONFIDENCE.

Silverado HD offers advanced camera technologies, with 8 available cameras that give you up to 15 unique views. From hitching to driving to parking, these features are designed to help make your towing job easier from start to finish.

• Four available hitch views1

Hitch View

Surround View

Rear Top-Down View

Bed View

• Six available driving views1

Transparent Trailer View²

Front Camera View

Pic-In-Pic Side View³

Rear Camera Mirror

Rear Trailer View³

Inside Trailer View³

• Five available parking views1

Rear Camera View

Rear Side View/Rear Side View (Turn Signal Activated)

Bowl View

Front Side View

Front Top-Down View



Transparent Trailer View?



Rear Trailer View:

Camera Technologies >

1 Safety or driver assistance features are no substitute for the driver's responsibility to operate the vehicle in a safe manner. The driver should remain attentive to traffic, surroundings and road conditions at all times. Visibility, weather and road conditions may affect feature performance. Read the vehicle Owner's Manual for more important feature limitations and information. Some camera views require available accessory camera and installation. Not compatible with all trailers. See your dealer for details.

2 Requires available Chevrolet Accessory Camera and installation. Customers can see their dealer for full details.

PAYLOAD & TRAILERING WEIGHT RATINGS - 2500 HD

MODEL	ENGINE	WHEEL SIZE	GVWR (LBS.)¹	MAX PAYLOAD (LBS.)²	MAX CONVENTIONAL TRAILERING (LBS.) ³	MAX GOOSENECK/ 5TH-WHEEL TRAILERING(LBS.) ³					
2500 HD REGU	2500 HD REGULAR CAB										
	6.6L V8 gas	17"/18"	9,900	3,757	14,500	17,370					
	6.6L V8 gas	17"	10,000	3,857	14,500	17,370					
Long Bed 2WD	6.6L V8 gas	18"/20"	10,150	3,979	14,500	17,340					
	Duramax 6.6L V8	17"	10,550	3,544	14,500	18,510					
	Duramax 6.6L V8	18"/20"	10,750	3,715	14,500	18,480					
	6.6L V8 gas	17"/18"	10,000	3,544	14,500	17,060					
	6.6L V8 gas	17"	10,250	3,794	14,500	17,060					
Long Bed 4x4	6.6L V8 gas	18"/20"	10,450	3,965	14,5004	17,030					
	Duramax 6.6L V8	17"	10,900	3,581	14,500	18,190					
	Duramax 6.6L V8	18"/20"	11,025	3,715	14,5004	18,160					

2500 HD DOUBLE CAB 6.6L V8 gas 17"/18" 10,000 3,541 14,500 17,050 6.6L V8 gas 17" 10,050 3,591 14,500 17,050	MODEL	ENGINE	WHEEL SIZE	GVWR (LBS.)¹	MAX PAYLOAD (LBS.) ²	MAX CONVENTIONAL TRAILERING (LBS.) ³	MAX GOOSENECK/ 5TH-WHEEL TRAILERING (LBS.) ³
	2500 HD DOUBL	ECAB					
6.6L V8 gas 17" 10,050 3,591 14,500 17,050		6.6L V8 gas	17"/18"	10,000	3,541	14,500	17,050
		6.6L V8 gas	17"	10,050	3,591	14,500	17,050
Standard Bed 2WD 6.6L V8 gas 18"/20" 10,250 3,762 14,500 17,000	Standard Bed 2WD	6.6L V8 gas	18"/20"	10,250	3,762	14,500	17,000
Duramax 6.6L V8 17" 10,700 3,390 14,500 18,200		Duramax 6.6L V8	17"	10,700	3,390	14,500	18,200
Duramax 6.6L V8 18"/20" 10,900 3,561 14,500 18,170		Duramax 6.6L V8	18"/20"	10,900	3,561	14,500	18,170
6.6L V8 gas 17"/18" 10,000 3,226 14,500 16,740		6.6L V8 gas	17"/18"	10,000	3,226	14,500	16,740
6.6L V8 gas 17" 10,350 3,576 14,500 16,740		6.6L V8 gas	17"	10,350	3,576	14,500	16,740
Standard Bed 4x4 6.6L V8 gas 18"/20" 10,550 3,747 14,500 ⁴ 16,710	Standard Red AvA	6.6L V8 gas	18"/20"	10,550	3,747	14,500 ⁴	16,710
Duramax 6.6L V8 17"/18" 10,000 2,375 14,500 12,610	Stalldal a Dea 4x4	Duramax 6.6L V8	17"/18"	10,000	2,375	14,500	12,610
Duramax 6.6L V8 17" 11,000 3,375 14,500 17,890		Duramax 6.6L V8	17"	11,000	3,375	14,500	17,890
Duramax 6.6L V8 18"/20" 11,200 3,546 14,500 ⁴ 17,860		Duramax 6.6L V8	18"/20"	11,200	3,546	14,500 ⁴	17,860
6.6L V8 gas 17"/18" 10,000 3,420 14,500 16,930		6.6L V8 gas	17"/18"	10,000	3,420	14,500	16,930
6.6L V8 gas 17" 10,200 3,620 14,500 16,930		6.6L V8 gas	17"	10,200	3,620	14,500	16,930
Long Bed 2WD 6.6L V8 gas 18"/20" 10,400 3,792 14,500 16,900	Long Bed 2WD	6.6L V8 gas	18"/20"	10,400	3,792	14,500	16,900
Duramax 6.6L V8 17" 10,900 3,424 14,500 18,040		Duramax 6.6L V8	17"	10,900	3,424	14,500	18,040
Duramax 6.6L V8 18"/20" 11,100 3,595 14,500 18,010		Duramax 6.6L V8	18"/20"	11,100	3,595	14,500	18,010
6.6L V8 gas 17"/18" 10,000 3,133 14,500 16,650		6.6L V8 gas	17"/18"	10,000	3,133	14,500	16,650
6.6L V8 gas 17" 10,500 3,633 14,500 16,650		6.6L V8 gas	17"	10,500	3,633	14,500	16,650
6.6L V8 gas 18"/20" 10,750 3,854 14,500 ⁴ 16,620	Long Red AvA	6.6L V8 gas	18"/20"	10,750	3,854	14,5004	16,620
Long Bed 4x4 Duramax 6.6L V8 17"/18" 10,000 2,236 14,500 11,690	Long Deu 4x4	Duramax 6.6L V8	17"/18"	10,000	2,236	14,500	11,690
Duramax 6.6L V8 17" 11,200 3,436 14,500 17,750		Duramax 6.6L V8	17"	11,200	3,436	14,500	17,750
Duramax 6.6L V8 18"/20" 11,450 3,657 14,500 ⁴ 17,720		Duramax 6.6L V8	18"/20"	11,450	3,657	14,5004	17,720

Trailering Guide >

1 Maximum Gross Vehicle Weight Rating (GVWR). When properly equipped; includes weight of vehicle, passengers, cargo and equipment. 2 These maximum payload ratings are intended for comparison purposes only. Before you buy a vehicle or use it to haul people or cargo, carefully review the Vehicle Loading section of the Owner's Manual and check the carrying capacity of your specific vehicle on the label on the inside of the driver door jamb. 3 Maximum trailering ratings are intended for comparison purposes only. Before you buy a vehicle or use it for trailering, carefully review the Trailering section of the Owner's Manual. The trailering capacity of your specific vehicle may vary. The weight of passengers, cargo and options or accessories may reduce the amount you can trailer. 4 With available 18" mud-terrain tires (QG3), maximum conventional towing is 12,000 lbs.

PAYLOAD & TRAILERING WEIGHT RATINGS - 2500 HD

MODEL	ENGINE	WHEEL SIZE	GVWR (LBS.)¹	MAX PAYLOAD (LBS.)²	MAX Conventional Trailering (LBS.) ³	MAX GOOSENECK/ 5TH-WHEEL TRAILERING (LBS.)³	MODEL	ENGINE	WHEEL SIZE	GVWR (LBS.)¹	MAX PAYLOAD (LBS.)²	MAX CONVENTIONAL TRAILERING (LBS.) ³	MAX GOOSENECK/ 5TH-WHEEL TRAILERING (LBS.) ³
2500 HD CREW	CAB						2500 HD CREV	V CAB (CONTINUE					
	6.6L V8 gas	17"/18"	10,000	3,429	14,500	16,940		6.6L V8 gas	17"/18"	10,000	3,329	14,500	16,840
	6.6L V8 gas	17"	10,150	3,579	14,500	16,940		6.6L V8 gas	17"	10,300	3,629	14,500	16,840
	6.6L V8 gas 18"/20"	10,350	3,751	14,500	16,900		6.6L V8 gas	18"/20"	10,500	3,800	14,500	16,810	
Standard Bed 2WD	Duramax 6.6L V8	17"	10,000	2,532	14,500	13,660	Long Bed 2WD	Duramax 6.6L V8	17"	10,000	2,365	14,500	12,550
	Duramax 6.6L V8	18"/20"	10,000	2,561	18,140	13,470		Duramax 6.6L V8	18"/20"	10,000	2,336	17,970	12,350
	Duramax 6.6L V8	17"	10,800	3,332	14,500	18,050		Duramax 6.6L V8	17"	11,000	3,365	14,500	17,880
	Duramax 6.6L V8	18"/20"	11,050	3,553	18,500	18,500		Duramax 6.6L V8	18"/20"	11,200	3,536	18,500	18,500
	6.6L V8 gas	17"/18"	10,000	3,139	14,500	16,650		6.6L V8 gas	17"/18"	10,000	3,040	14,500	16,550
	6.6L V8 gas	17"	10,450	3,589	14,500	<mark>16,65</mark> 0		6.6L V8 gas	17"	10,650	3,690	14,500	16,550
	6.6L V8 gas	18"/20"	10,650	3,760	14,5004	16,620		6.6L V8 gas	18"/20"	10,850	3,862	14,5004	16,520
Standard Bed 4x4	Duramax 6.6L V8	17"	10,000	2,241	14,500	11,720	Long Bed 4x4	Duramax 6.6L V8	17"	10,000	2,076	14,500	10,620
	Duramax 6.6L V8	18"/20"	10,000	2,213	17,850	11,530		Duramax 6.6L V8	18"/20"	10,000	2,047	16,560	10,240
	Duramax 6.6L V8	17"	11,150	3,391	14,500	17,750		Duramax 6.6L V8	17"	11,350	3,426	14,500	17,590
	Duramax 6.6L V8	18"/20"	11,350	3,563	18,500 ⁴	18,500		Duramax 6.6L V8	18"/20"	11,550	3,597	18,5004	18,500
Standard Bed	6.6L V8 gas	20"	10,650	3,413	14,500	16,280	Long Bed	6.6L V8 gas	20"	10,850	3,506	14,500	16,170
High Country 4x4	Duramax 6.6L V8	20"	11,350	3,229	18,500	18,310	High Country 4x4	Duramax 6.6L V8	20"	11,550	3,337	18,500	18,500

Trailering Guide >

1 Maximum Gross Vehicle Weight Rating (GVWR). When properly equipped; includes weight of vehicle, passengers, cargo and equipment. 2 These maximum payload ratings are intended for comparison purposes only. Before you buy a vehicle or use it to haul people or cargo, carefully review the Vehicle Loading section of the Owner's Manual and check the carrying capacity of your specific vehicle on the label on the inside of the driver door jamb. 3 Maximum trailering ratings are intended for comparison purposes only. Before you buy a vehicle or use it for trailering, carefully review the Trailering section of the Owner's Manual. The trailering capacity of your specific vehicle may vary. The weight of passengers, cargo and options or accessories may reduce the amount you can trailer. 4 With available 18" mud-terrain tires (QG3), maximum conventional towing is 12,000 lbs.

PAYLOAD & TRAILERING WEIGHT RATINGS - 3500 HD

STOO HD REGULAR CAB Long Bed 6.6L V8 gas 18"/20" 10,750 4,481 14,500 17,200 2WD SRW Duramax 6.6L V8 18"/20" 11,500 4,215 14,500 21,500 Long Bed 6.6L V8 gas 18"/20" 11,100 4,534 14,500 16,950
2WD SRW Duramax 6.6L V8 18"/20" 11,500 4,215 14,500 21,500
Dulailiax 0.0L V0 10 /20 11,300 4,213 14,300 21,300
Long Bed 6.6L V8 gas 18"/20" 11,100 4,534 14,500 16,950
4x4 SRW Duramax 6.6L V8 18"/20" 11,800 4,217 14,500 21,500
6.6L V8 gas 17" 14,000 7,442 16,800 16,800
Long Bed 2WD DRW Duramax 6.6L V8 17"(5th-Wheel) 14,000 6,523 20,000 32,000
Duramax 6.6L V8 17" (Gooseneck) 14,000 6,465 20,000 36,0004
Long Bed 6.6L V8 gas 17" 14,000 7,145 16,800 16,710
4x4 DRW Duramax 6.6L V8 17" 14,000 6,196 20,000 31,760
3500 HD DOUBLE CAB
Long Bed 6.6L V8 gas 18"/20" 11,100 4,373 14,500 16,700
2WD SRW Duramax 6.6L V8 18"/20" 11,850 4,130 14,500 21,490
Long Bed 6.6L V8 gas 18"/20" 11,400 4,391 14,500 16,500
4x4 SRW Duramax 6.6L V8 18"/20" 12,150 4,148 14,500 21,210
Long Bed 6.6L V8 gas 17" 14,000 6,985 16,400 16,400
2WD DRW Duramax 6.6L V8 17" 14,000 6,059 20,000 31,500
Long Bed 6.6L V8 gas 17" 14,000 6,703 16,390 16,270
4x4 DRW Duramax 6.6L V8 17" 14,000 5,777 20,000 31,340

MODEL	ENGINE	WHEEL SIZE	GVWR (LBS.)¹	MAX PAYLOAD (LBS.)²	MAX CONVENTIONAL TRAILERING (LBS.) ³	MAX GOOSENECK/ 5TH-WHEEL TRAILERING (LBS.) ³
3500 HD CREW	/ CAB					
Standard Bed	6.6L V8 gas	18"/20"	11,000	4,316	14,500	16,700
2WD SRW	Duramax 6.6L V8	18"/20"	11,750	4,135	20,000	21,500
Standard Bed	6.6L V8 gas	18"/20"	11,350	4,365	14,500	16,530
4x4 SRW	Duramax 6.6L V8	18"/20"	12,100	4,185	20,000	21,300
Standard Bed	6.6L V8 gas	20"	11,350	4,068	14,500	16,230
High Country 4x4 SRW	Duramax 6.6L V8	20"	12,100	3,915	20,000	21,030
Long Bed	6.6L V8 gas	18"/20"	11,150	4,333	14,500	16,700
2WD SRW	Duramax 6.6L V8	18"/20"	11,900	4,013	20,000	21,330
Long Bed	6.6L V8 gas	18"/20"	11,500	4,398	14,500	16,410
4x4 SRW	Duramax 6.6L V8	18"/20"	12,250	4,078	20,000	21,040
Long Bed	6.6L V8 gas	20"	11,500	4,093	14,500	16,110
High Country 4x4 SRW	Duramax 6.6L V8	20"	12,250	3,947	20,000	20,910
Long Bed	6.6L V8 gas	17"	14,000	6,894	16,300	16,200
2WD DRW	Duramax 6.6L V8	17"	14,000	5,892	20,000	31,400
Long Bed	6.6L V8 gas	17"	14,000	6,610	16,240	16,120
4x4 DRW	Duramax 6.6L V8	17"	14,000	5,662	20,000	31,180
Long Bed	6.6L V8 gas	17"	14,000	6,390	16,020	15,900
High Country 4x4 DRW	Duramax 6.6L V8	17"	14,000	5,488	20,000	31,000

Trailering Guide >

1 Maximum Gross Vehicle Weight Rating (GVWR). When properly equipped; includes weight of vehicle, passengers, cargo and equipment. 2 These maximum payload ratings are intended for comparison purposes only. Before you buy a vehicle or use it to haul people or cargo, carefully review the Vehicle Loading section of the Owner's Manual and check the carrying capacity of your specific vehicle on the label on the inside of the driver door jamb. 3 Maximum trailering ratings are intended for comparison purposes only. Before you buy a vehicle or use it for trailering, carefully review the Trailering section of the Owner's Manual. The trailering capacity of your specific vehicle may vary. The weight of passengers, cargo and options or accessories may reduce the amount you can trailer. 4 Requires WT with available Max Trailering Package.

STANDARD EQUIPMENT

Standard on every Silverado HD:

MECHANICAL

Air filter - heavy-duty with air filtration monitoring

Battery - heavy-duty

Brakes - 4-wheel antilock disc with Duralife® brake rotors and brake lining wear indicator

Cooling - external engine and transmission oil coolers

Differential - automatic locking rear

Engine - 6.6L V8 gas with Variable Valve Timing (VVT) and Direct Injection

Frame - fully boxed frame with hydroformed front section

StabiliTrak – Electronic Stability Control System and Traction Control; includes Electronic Trailer Sway Control and Hill Start Assist

 $\textbf{Trailering Information Label-provides maximum trailer ratings for tongue weight and conventional, gooseneck and 5th-wheel trailering \\$

Trailering Package - trailer hitch with 2.5-inch receiver and 2-inch insert, 7-pin wiring connector and Hitch Guidance1

Transmission - heavy-duty 6-speed automatic

EXTERIOR

BedSteps - integrated on forward portion of bed on driver and passenger side

Bumper - rear CornerSteps

Cargo area lighting - integrated with center high-mounted stop lamp

Daytime running lamps - automatic on/off with automatic delay

Fuel filler - capless fueling (gas engine only)

Pickup bed - Durabed

Tailgate and bed rail - protection cap

Tie-downs - 12 fixed cargo tie-downs, rated at 500 lbs? per corner

Tire - carrier lock

Tire - full-size spare

INTERIOR

Air conditioning

Air vents - rear, heating/cooling (Double Cab and Crew Cab)

Airbags³ – dual-stage frontal airbags for driver and front outboard passenger; seat-mounted side-impact airbags for driver and front outboard passenger; head-curtain airbags for front and rear outboard seating positions; includes front outboard Passenger Sensing System for frontal outboard passenger airbag

Assist handles - driver and front passenger, A-pillar; rear passenger, B-pillar

Connectivity - Bluetooth® phone connectivity and wireless audio streaming4

Display - outside temperature

Door locks – manual (Regular Cab); power programmable with lockout protection and manual rear door child security (Double Cab and Crew Cab)

Instrument cluster - 6-gauge with speedometer, fuel level, engine temperature, tachometer, voltage and oil pressure

Media - two USB ports⁵ on instrument panel

Power outlet - 12-volt auxiliary, front

Rear Seat Reminder⁶ (Double Cab and Crew Cab)

Teen Driver technology¹

Tire Pressure Monitoring System - with Tire Fill Alert (does not apply to spare tire)

¹ Safety or driver assistance features are no substitute for the driver's responsibility to operate the vehicle in a safe manner. Read the vehicle Owner's Manual for important feature limitations and information. 2 These maximum payload ratings are intended for comparison purposes only. Before you buy a vehicle or use it to haul people or cargo, carefully review the Vehicle Loading section of the Owner's Manual and check the carrying capacity of your specific vehicle on the label on the inside of the driver door jamb.

3 A NOTE ON CHILD SAFETY: Always use seat belts and the correct child restraint for your child's age and size, even with airbags. Even in vehicles equipped with the Passenger Sensing System, children are safer when properly secured in a rear seat in the appropriate infant, child or booster seat. Never place a rear-facing infant restraint in the front seat of any vehicle equipped with an active frontal airbag. See your vehicle Owner's Manual and the child safety seat instructions for more safety information.

4 Go to my.chevrolet.com/learnAbout/bluetooth to find out which phones are compatible with the vehicle. Full Bluetooth feature functionality varies by device, model and software version.

5 Not compatible with all devices.

6 Does not detect people or items.

Always check rear seat before exiting.

WORK TRUCK (WT) EXTERIOR COLORS







Silver Ice Metallic



Red Hot



Greenstone Metallic



Northsky Blue Metallic



Black

WORK TRUCK (WT) FEATURES



Available on 2500 HD and 3500 HD Regular Cab, Double Cab and Crew Cab. In addition to standard equipment, select WT features include:

MECHANICAL

Transfer case - 2-speed electronic (4x4 models)

EXTERIOR

Glass - solar-absorbing tinted

Headlamps - halogen reflector headlamps and daytime running lamps

Mirrors - vertical trailering, manual-adjustable, manual-folding and manual-extending with lower convex mirrors

Recovery hooks1 - Black

Tailgate - manual lift

INTERIOR

Air conditioning - single-zone

Audio - 2-speaker system (Regular Cab); 6-speaker system (Double Cab and Crew Cab)

Driver Information Center - 3.5-inch diagonal monochromatic display

Entertainment - Chevrolet Infotainment 3 system² with 7-inch diagonal color touch-screen

Floor covering - rubberized-vinyl

Rear Vision Camera³

Seat – front 40/20/40 split-bench with covered armrest storage and 4-way manual driver and front passenger seat adjusters – rear 60/40 folding bench (Double Cab and Crew Cab)

Steering column - tilt-wheel manual steering column

Windows - manual (Regular Cab); power with driver express-up/-down, all others express-down (Double Cab and Crew Cab)





Jet Black Vinyl (shown)

Jet Black Cloth

¹ To avoid the risk of injury, never use recovery hooks to tow a vehicle. For more information, see the Recovery Hooks section of your Owner's Manual. 2 Chevrolet Infotainment System functionality varies by model. Full functionality requires compatible Bluetooth and smartphone, and USB connectivity for some devices. 3 Safety or driver assistance features are no substitute for the driver's responsibility to operate the vehicle in a safe manner. Read the vehicle Owner's Manual for important feature limitations and information.

WORK TRUCK (WT) WHEELS



17" Painted-Steel Wheels (PYN) Standard on 2500 HD WT



17" Painted-Steel Wheels (PYW) Standard on 3500 HD WT DRW



17" Painted-Steel Wheels with Chrome Trim and Caps (PYW with PO6) Available on 3500 HD WT DRW



17" Forged Polished-Aluminum Wheels (RS7)
Available on 3500 HD WT DRW
with Max Trailering Package



17" Machined-Aluminum Wheels (PYQ) Available on 2500 HD WT



18" Painted-Steel Wheels (PYT) Standard on 3500 HD WT SRW; available on 2500 HD WT



18" Machined-Aluminum Wheels with Silver-Painted Accents (PYV) Available on 3500 HD WT SRW



18" High-Gloss Black Aluminum Wheels (PTW) Included on 2500 HD WT and 3500 HD WT SRW with Alaskan Snow Plow Special Edition

CUSTOM EXTERIOR COLORS







Silver Ice Metallic



Red Hot



Greenstone Metallic



Northsky Blue Metallic



Mosaic Black Metallic



Black

CUSTOM FEATURES & WHEELS



Available on 2500 HD Double Cab and Crew Cab. In addition to standard equipment, select Custom features include:

MECHANICAL

Transfer case - 2-speed electronic (4x4 models)

EXTERIOR

Glass - deep-tinted behind front doors

Mirrors – vertical trailering, heated upper glass, power-adjustable, manual-folding and manual-extending with lower convex mirrors and integrated turn signal indicators

Taillamps - LED

INTERIOR

Air conditioning - single-zone

Audio - 6-speaker system

Cruise control - electronic with Set and Resume Speed, steering wheel-mounted controls

Driver Information Center - 3.5-inch diagonal monochromatic display

Entertainment - Chevrolet Infotainment 3 system¹ with 7-inch diagonal color touch-screen

Floor covering - color-keyed carpeting

Floor mats - vinyl, front and rear


Rear Vision Camera²

Remote Keyless Entry

Seat-front 40/20/40 split-bench with covered armrest storage and 4-way manual driver and front passenger seat adjusters - rear 60/40 folding bench

Steering column - tilt-wheel manual steering column

Windows - power with driver express-up/-down, all others express-down





Jet Black Cloth (shown)

Jet Black Cloth³



20" 10-Spoke Machined-Aluminum Wheels with Grazen Metallic-Painted Accents (Q86) Standard on 2500 HD Custom

LT EXTERIOR COLORS







Iridescent Pearl Tricoat¹



Silver Ice Metallic



Red Hot



Cherry Red Tintcoat¹



Greenstone Metallic



Northsky Blue Metallic



Mosaic Black Metallic



Black

LT FEATURES



Available on 2500 HD and 3500 HD Regular Cab, Double Cab and Crew Cab. In addition to standard equipment, select LT features include:

MECHANICAL

Trailer brake controller - integrated

Transfer case - 2-speed electronic (4x4 models)

EXTERIOR

Glass - deep-tinted behind front doors

 ${\bf Mirrors-vertical\ trailering, heated\ upper\ glass, power-adjustable, manual-folding\ and\ manual-extending\ with\ lower\ convex\ mirrors\ and\ integrated\ turn\ signal\ indicators}$

Tailgate - EZ Lift, includes power lock and release

INTERIOR

Air conditioning - single-zone

Cruise control - electronic with Set and Resume Speed

Driver Information Center - 4.2-inch diagonal color display and driver personalization

Entertainment - Chevrolet Infotainment 3 system¹ with 8-inch diagonal color touch-screen

Floor covering - color-keyed carpeting

Floor mats - vinyl, front and rear

Rear Vision Camera²

Remote Keyless Entry

SiriusXM®3 – 3-month trial subscription

Steering wheel - mounted audio, cruise and phone controls

Windows - power with driver express-up/-down, passenger express-down













Gideon Leather-Appointed Front Seating (shown)

¹ Chevrolet Infotainment System functionality varies by model. Full functionality requires compatible Bluetooth and smartphone, and USB connectivity for some devices. 2 Safety or driver assistance features are no substitute for the driver's responsibility to operate the vehicle in a safe manner. Read the vehicle Owner's Manual for important feature limitations and information. 3 If you decide to continue service after your trial, your selected subscription plan will automatically renew thereafter. You will be charged at then-current rates. Fees and taxes apply. To cancel you must call SiriusXM at 1-866-635-2349. See SiriusXM Customer Agreement for complete terms at siriusxm.com. All fees and programming subject to change.

LT WHEELS



17" Machined-Aluminum Wheels (PYQ) Standard on 2500 HD LT



17" Painted-Steel Wheels with Chrome Trim and Caps (PYW with PO6) Standard on 3500 HD LT DRW



18" Painted-Steel Wheels (PYT)
Available on 2500 HD LT and 3500 HD LT SRW



18" Machined-Aluminum Wheels with Silver-Painted Accents (PYV) Standard on 3500 HD LT SRW; available on 2500 HD LT



18" High-Gloss Black Aluminum Wheels (PTW)
Included on 2500 HD LT and 3500 HD LT SRW
with Alaskan Snow Plow Special Edition,
Midnight Edition or Z71 Sport Edition



20" 10-Spoke Machined-Aluminum Wheels with Grazen Metallic-Painted Accents (Q86) Available on 2500 HD LT and 3500 HD LT SRW; included on 2500 HD LT and 3500 HD LT SRW with Z71 Chrome Sport Edition



20" High-Gloss Black Aluminum Wheels with Black Center Caps (NZD) Available on 2500 HD LT and 3500 HD LT SRW with Midnight Edition or Z71 Sport Edition

LTZ EXTERIOR COLORS



Summit White



Iridescent Pearl Tricoat¹



Silver Ice Metallic



Red Hot



Cherry Red Tintcoat¹



Greenstone Metallic



Northsky Blue Metallic



Mosaic Black Metallic



Black

LTZ FEATURES



Available on 2500 HD and 3500 HD Double Cab and Crew Cab. In addition to standard equipment, select LTZ features include:

MECHANICAL

Advanced Trailering System – includes trailering checklist, trailer maintenance reminders, trailer security alerts, trailer mileage, Tow/Haul mode reminder and trailer electrical diagnostics

Hitch Guidance with Hitch View1

Transfer case - Autotrac® 2-speed active electronic (4x4 models)

EXTERIOR

Fog lamps - LED

Headlamps - high-intensity LED reflector headlamps with LED signature curtain daytime running lamps

Mirrors – vertical trailering, heated and auto-dimming upper glass (driver and passenger), power-adjustable, power-folding and power-extending with lower convex mirrors, integrated turn signal indicators, puddle lamps, perimeter lighting and auxiliary lighting with chrome mirror caps

Power outlet - 120-volt (up to 400 watts, shared with instrument panel 120-volt outlet), bed-mounted

Tailgate - EZ Lift, includes power lock and release

INTERIOR

Air conditioning - automatic, dual-zone with individual climate settings for driver and front passenger

Entertainment - Chevrolet Infotainment 3 Plus system² with 8-inch diagonal HD color touch-screen

Keyless Open and Start

Remote vehicle starter system


Seat – rear 60/40 folding bench with underseat storage and center foldout armrest with two cup holders (seatback storage included on Crew Cab)

Seats - 10-way power driver and front outboard passenger seat adjusters with power lumbar control

SiriusXM® with 360L³ - 3-month trial subscription


Steering column - manual tilt/telescoping

Steering wheel - leather-wrapped





Jet Black Perforated Leather-Appointed Front Seating (shown) Gideon Perforated Leather-Appointed Front Seating



Carhartt® Brown Perforated Leather Seating Surfaces4

1 Safety or driver assistance features are no substitute for the driver's responsibility to operate the vehicle in a safe manner. Read the vehicle Owner's Manual for important feature limitations and information. 2 Chevrolet Infotainment System functionality varies by model. Full functionality requires compatible Bluetooth and smartphone, and USB connectivity for some devices. 3 If you decide to continue service after your trial, your selected subscription plan will automatically renew thereafter. You will be charged at then-current rates. Fees and taxes apply. To cancel you must call SiriusXM at 1-866-635-2349. See SiriusXM Customer Agreement for complete terms at siriusxm.com. All fees and programming subject to change. 4 Available only on 2500 HD Crew Cab 4x4. Requires available Carhartt Edition.

LTZ WHEELS



17" Painted-Steel Wheels with Chrome Trim and Caps (PYW with P06) Standard on 3500 HD LTZ DRW



17" Forged Polished-Aluminum Wheels (RS7) Available on 3500 HD LTZ DRW



18" Machined-Aluminum Wheels with Silver-Painted Accents (PYV) Standard on 2500 HD LTZ and 3500 HD LTZ SRW



18" High-Gloss Black Aluminum Wheels (PTW)
Included on 2500 HD LTZ and 3500 HD LTZ SRW
with Midnight Edition or Z71 Sport Edition



20" 10-Spoke Machined-Aluminum Wheels with Grazen Metallic-Painted Accents (Q86) Included on 2500 HD LTZ with Carhartt® Edition



20" High-Gloss Black Aluminum Wheels with Black Center Caps (NZD) Available on 2500 HD LTZ and 3500 HD LTZ SRW with Midnight Edition or Z71 Sport Edition



20" 6-Spoke Polished-Aluminum Wheels (RTH)
Available on 2500 HD LTZ and 3500 HD LTZ SRW;
included on 2500 HD LTZ and 3500 HD LTZ SRW with
Z71 Chrome Sport Edition

HIGH COUNTRY EXTERIOR COLORS



Summit White



Iridescent Pearl Tricoat¹



Silver Ice Metallic



Cherry Red Tintcoat¹



Greenstone Metallic



Northsky Blue Metallic



Mosaic Black Metallic



Black

1 Extra-cost color.

HIGH COUNTRY FEATURES & WHEELS



Available on 2500 HD and 3500 HD Crew Cab 4x4. In addition to standard equipment, select High Country features include:

MECHANICAL

Advanced Trailering System – includes trailering checklist, trailer maintenance reminders, trailer security alerts, trailer mileage, Tow/Haul mode reminder and trailer electrical diagnostics

Hitch Guidance with Hitch View¹

Transfer case - Autotrac 2-speed active electronic

EXTERIOR

Assist steps - chrome, 6-inch rectangular

Bedliner - Black Chevytec spray-on bedliner with High Country logo

Tailgate - power-up/-down with power lock and release

INTERIOR

Air conditioning - automatic, dual-zone with individual climate settings for driver and front passenger

Audio system - Bose premium 7-speaker sound system with Richbass subwoofer

Bed View Camera¹

Driver Information Center - enhanced 8-inch diagonal multi-color configurable display

Entertainment - Chevrolet Infotainment 3 Premium system2 with Navigation3 and 8-inch diagonal HD color touch-screen

HD Surround Vision¹ - with two trailer camera provisions


Lane Change Alert with Side Blind Zone Alert1

Rear Cross Traffic Alert1

Seats - front bucket seats with center floor console

- heated and ventilated driver and front passenger

SiriusXM® with 360L4 - 3-month trial subscription







Jet Black Perforated Leather Seating Surfaces

Jet Black/Umber Perforated Leather Seating Surfaces (shown)



17" Forged Polished-Aluminum Wheels (RS7) Available on 3500 HD High Country DRW



20" 16-Spoke Polished-Aluminum Wheels (PYS) Standard on 2500 HD High Country and 3500 HD High Country SRW

1 Safety or driver assistance features are no substitute for the driver's responsibility to operate the vehicle in a safe manner. Read the vehicle Owner's Manual for important feature limitations and information. 2 Chevrolet Infotainment System functionality varies by model. Full functionality requires compatible Bluetooth and smartphone, and USB connectivity for some devices. 3 Map coverage available in the United States, Puerto Rico and Canada. 4 If you decide to continue service after your trial, your selected subscription plan will automatically renew thereafter. You will be charged at then-current rates. Fees and taxes apply. To cancel you must call SiriusXM at 1-866-635-2349. See SiriusXM Customer Agreement for complete terms at siriusxm.com. All fees and programming subject to change.

SPECIFICATIONS

■ STANDARD ○ AVAILABLE - NOT AVAILABLE HIGH COUNTRY HIGH COUNTRY CUSTOM SAFETY AND DRIVER ASSISTANCE Airbags1 - dual-stage frontal airbags for driver and front outboard passenger; seat-mounted Advanced Trailering System - includes trailering checklist, trailer maintenance reminders, trailer security alerts, trailer mileage, Tow/Haul mode reminder and trailer electrical diagnostics side-impact airbags for driver and front outboard passenger; head-curtain airbags for front and rear outboard seating positions; includes front outboard Passenger Sensing System for frontal (LT requires available Convenience Package II or Advanced Trailering Package) outboard passenger airbag Air filter - heavy-duty with air filtration monitoring Automatic Emergency Braking² (WT and Custom require available Safety Confidence Package; Alternator - 170 amps, included with 6.6L V8 gas engine LTZ and High Country require available Safety Package II) 0 0 - 220 amps, included with available Duramax 6.6L Turbo-Diesel V8 engine; available with Following Distance Indicator² (requires available Safety Package II) 0 0 6.6L V8 gas engine 0 0 - dual, 220-amp primary and 170-amp auxiliary (requires available auxiliary battery with Forward Collision Alert² (WT and Custom require available Safety Confidence Package; 6.6L V8 gas engine) \bigcirc \bigcirc \circ 0 0 LTZ and High Country require available Safety Package II) 0 Battery - heavy-duty (requires 6.6L V8 gas engine) Front and Rear Park Assist² - ultrasonic (WT requires available WT Safety Package; 0 0 0 0 - dual, heavy-duty (requires available Duramax 6.6L Turbo-Diesel V8 engine) 0 LT and LTZ require available Safety Package; feature will not function on certain models without - auxiliary (requires 6.6L V8 gas engine with available 220-amp alternator or dual alternators) 0 \circ \circ dealer retrofit; see dealer or window label for details) 0 0 0 Brakes - 4-wheel antilock disc with Duralife brake rotors and brake lining wear indicator Lane Change Alert with Side Blind Zone Alert² (WT requires available WT Safety Package; LT and LTZ require available Safety Package) 0 0 Cooling - external engine and transmission oil coolers Lane Departure Warning² (requires available Safety Package II) 0 Differential - automatic locking rear Rear Cross Traffic Alert² (WT requires available WT Safety Package; LT and LTZ require available Engine - 6.6L V8 gas with Variable Valve Timing (VVT) and Direct Injection; 401 hp @ 5200 rpm, Safety Package) 0 464 lb.-ft. of torque @ 4000 rpm - Duramax 6.6L Turbo-Diesel V8 (B20 biodiesel-compatible); 445 hp @ 2800 rpm, 910 lb.-ft. Rear Vision Camera² of torque @ 1600 rpm; includes exhaust brake, engine block heater and capped fuel filler HD Rear Vision Camera² (LT requires available Convenience Package II or (WT requires available integrated trailer brake controller; Regular Cab WT requires available Advanced Trailering Package) WT Convenience Package; Custom requires available Custom Value Package) 0 0 HD Surround Vision² - with two trailer camera provisions, includes HD Rear Vision Camera (LTZ requires available LTZ Convenience Package II) 0 Exhaust - polished tip (6.6L V8 gas engine) Safety Alert Seat2 (LTZ requires available Safety Package II or Carhartt® Edition; High Country Frame - fully boxed frame with hydroformed front section requires available Safety Package II) 0 0 High idle switch (not available with Power Take-Off; WT requires available cruise control) 0 0 Teen Driver technology² Hitch Guidance² Theft-deterrent system - unauthorized entry (LT requires available Convenience Package) Hitch Guidance with Hitch View2 (LT requires available Convenience Package II or Advanced Trailering Package) Tire Pressure Monitoring System - with Tire Fill Alert (does not monitor spare tire) Up to 3 months of OnStar® Safety & Security coverage3 (WT requires available SiriusXM®4; Custom requires available Infotainment Package)

Return To Models

1 A NOTE ON CHILD SAFETY: Always use seat belts and the correct child restraint for your child's age and size, even with airbags. Even in vehicles equipped with the Passenger Sensing System, children are safer when properly secured in a rear seat in the appropriate infant, child or booster seat. Never place a rear-facing infant restraint in the front seat of any vehicle equipped with an active frontal airbag. See your vehicle Owner's Manual and the child safety seat instructions for more safety information.

2 Safety or driver assistance features are no substitute for the driver's responsibility to operate the vehicle in a safe manner. Read the vehicle Owner's Manual for important feature limitations and information. 3 When you select a monthly plan within 30 days of activating your 1-month trial, you'll receive the next 2 months of the plan you select at no additional charge when you associate an approved payment method on file to your account and authorize recurring payments for your service plan. The amount and frequency of each recurring payment is based upon the service(s) and payment interval(s) you select from the options provided. After the trial expires, OnStar will automatically bill your payment method monthly at then-current standard monthly at then-current standard monthly at then-current standard monthly at then-current vehicle of the plan your select of the plan your select to change.

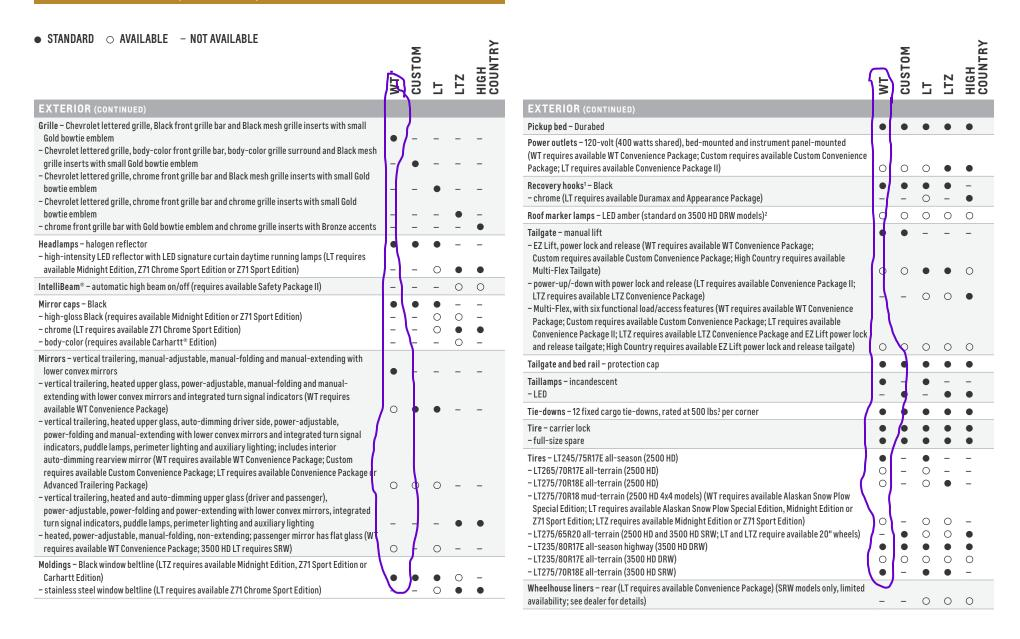
4 If you decide to continue service after your trial, your selected subscription plan will automatically renew thereafter. You will be charged at then-current rates. Fees and taxes apply. To cancel you must call SiriusXM at 1-866-635-2349. See SiriusXM Customer Agreement for complete terms at siriusxm.com. All fees and programming subject to change.

• STANDARD O AVAILABLE - NOT AVAILABLE	\TW	CUSTOM	5	LTZ	HIGH COUNTRY		(M	CUSTOM
MECHANICAL (CONTINUED)	1					EXTERIOR		
Power Take-Off (WT requires available cruise control and Duramax 6.6L Turbo-Diesel V8 engine; Custom and LT require available Duramax 6.6L Turbo-Diesel V8 engine)		0	0	_	-	Assist steps – chrome, 6-inch rectangular (Crew Cab) – Black, power-retractable with foot-activated rearward articulation to provide bed access	-	-
Skid plates – oil pan, front axle and transfer case (2500 HD and 3500 HD High Country SRW require available Z71 Off-Road Package or Snow Plow Prep/Camper Package)	0	0	0	0	0	(requires available Z71 Sport Edition, Midnight Edition or Carhartt® Edition) - bright trim, power-retractable with foot-activated rearward articulation to provide bed access (LTZ requires available Z71 Chrome Sport Edition)	1	-
StabiliTrak – Electronic Stability Control System and Traction Control; includes Electronic Trailer Sway Control and Hill Start Assist	•	•	•	•	•	Bedliner – Chevytec spray-on with logo (bed only; tailgate has composite inner panel)	6	0
Steering - recirculating ball with smart flow power steering system	•	•	•	-	_	BedSteps – integrated on forward portion of bed on driver and passenger side	•	•
– Digital Variable Steering Assist		_	_	•	•	Bumper – rear CornerSteps	•	•
Trailer brake controller – integrated (Regular Cab WT requires available WT Convenience Package; Custom requires available Custom Convenience Package, Custom Value Package or Gooseneck/5th Wheel Package)	0	0	•	•	•	Bumpers – Black, front and rear – high-gloss Black, front and rear (LT and LTZ require available Midnight Edition) – chrome, front and rear	• - 0	- •
Trailer Tire Pressure Monitor Sensors – set of four (LT requires available Convenience Package II or Advanced Trailering Package)	_	-	0	0	0	- body-color, front and rear (LT requires available Z71 Chrome Sport Edition or Z71 Sport Edition; LTZ requires available Carhartt Edition, Z71 Chrome Sport Edition or Z71 Sport Edition)	_	_
Trailer wiring provisions – for trailering with gooseneck or 5th-wheel trailer, includes additional 7-way wiring harness at the rear of the pickup bed	0	0	0	0	0	Cargo area lighting – integrated with center high-mounted stop lamp – LED pickup bed, activated with switch in bed, instrument panel center switch bank or key fob	0	•
Trailering Information Label – provides maximum trailer ratings for tongue weight and conventional, gooseneck and 5th-wheel trailering						Daytime running lamps – automatic on/off with automatic delay	•	•
Trailering Package – trailer hitch with 2.5-inch receiver and 2-inch insert, 7-pin wiring connector and Hitch Guidance ¹	-		•	•	•	- Door handles – Black, grained – high-gloss Black (requires available Midnight Edition or Z71 Sport Edition) – body-color (LTZ requires available Carhartt Edition)	• - -	-
Transfer case – 2-speed, electronic with push-button controls (4x4 models) – 2-speed, electronic active Autotrac with push-button controls (4x4 models)	1	•	•	-	-	- chrome (LT requires available Z71 Chrome Sport Edition) Fog lamps - LED (LT requires available Convenience Package)	_	-
Transmission – heavy-duty 6-speed automatic	6	•	•	•	•	Fuel filler – capless fueling (6.6L V8 gas engine)	•	-
- Allison® 10-speed automatic (requires available Duramax 6.6L Turbo-Diesel V8 engine)	0	0	0	0	0	Glass – solar-absorbing tinted		1_
Winter grille cover (requires available Duramax 6.6L Turbo-Diesel V8 engine)	0	0	0	0	0	- deep-tinted behind front doors (Double Cab and Crew Cab)	0	•

OOOO

0 0

Return To Models



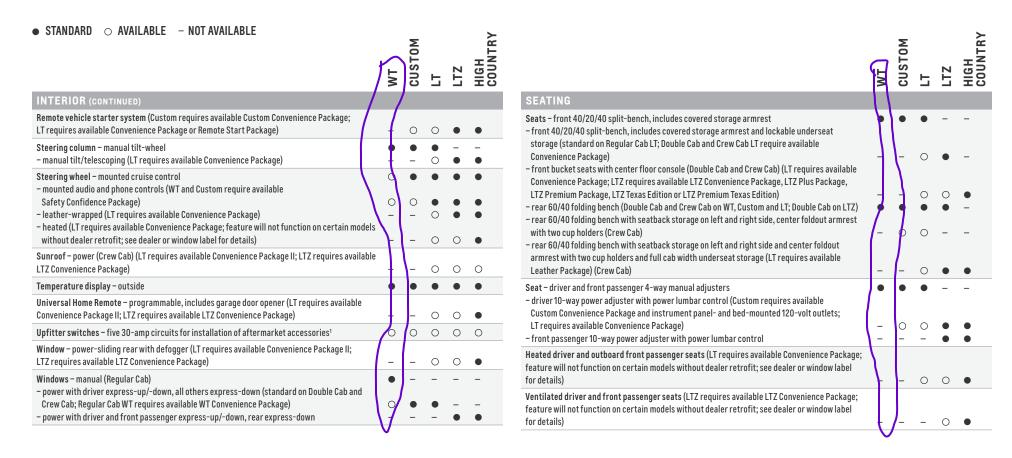
¹ To avoid the risk of injury, never use recovery hooks to tow a vehicle. For more information, see the Recovery Hooks section of your Owner's Manual. 2 Restriction applies in California on 2500 HD and 3500 HD SRW models. See dealer for more information.

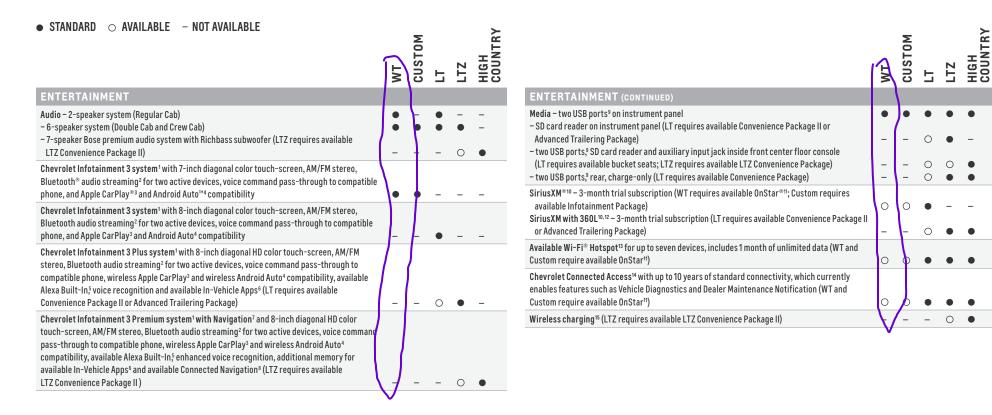
3 These maximum payload ratings are intended for comparison purposes only. Before you buy a vehicle or use it to haul people or cargo, carefully review the Vehicle Loading section of the Owner's Manual and check the carrying capacity of your specific vehicle on the label on the inside of the driver door lamb.

• STANDARD • AVAILABLE - NOT AVAILABLE		CUSTOM	5	LTZ	HIGH COUNTRY
INTERIOR					
Air conditioning – single-zone – automatic, dual-zone (LT requires available Convenience Package)	• -	• -	•	•	•
Air vents – rear, heating/cooling (Double Cab and Crew Cab)	•	•	•	•	•
Assist handles – driver and front passenger, A-pillar; rear passenger, B-pillar	•	•	•	•	•
Bed View Camera¹ – integrated with center high-mounted stop lamp; display located in auto-dimming rearview mirror (WT and Custom not available with Rear Camera Mirror;¹ LT not available with Advanced Trailering Package, Bed View Camera¹ with two trailer camera provisions, Convenience Package II or Rear Camera Mirror;¹ LT requires standard Chevrolet Infotainment System²) (Double Cab and Crew Cab) – Bed View Camera; includes two trailer camera provisions; display located in Chevrolet Infotainment System² screen (LT requires available Convenience Package II or Advanced Trailering Package; LTZ requires available LTZ Convenience Package II or Gooseneck/5th Wheel Package) (Double Cab and Crew Cab)	0	0	0	-	-
Center console – floor-mounted, with cup holders, cell phone storage, power cord management and hanging file holder capability (LT requires available front bucket seats; LTZ requires available LTZ Convenience Package)	_	-	0	0	•
Compass – display in instrument cluster (WT and Custom require available OnStar®3)	0	0	•	•	•
Cruise control - electronic with Set and Resume Speed, steering wheel-mounted	0	•	•	•	•
Defogger – rear-window (Custom requires available Custom Convenience Package)	0	0	0	•	•
Door locks – manual (Regular Cab) – power programmable with lockout protection and manual rear door child security (standard on Double Cab and Crew Cab WT; Regular Cab WT requires available WT Convenience Package)	•	-	-	-	-
Driver Information Center – 3.5-inch diagonal monochromatic display – 4.2-inch diagonal color display and driver personalization (WT and Custom require available Safety Confidence Package) – enhanced 8-inch diagonal multi-color configurable display, includes analog speedometer and	0	•	•	•	-
tachometer (LTZ requires available Technology Package)	V	_	_	0	•

	TW	CUSTOM	5	LTZ	HIGH
INTERIOR (CONTINUED)					
Floor covering – rubberized-vinyl – color-keyed carpeting	þ	-	•	-	-
Floor liners – front and rear, with removable carpet inserts (not available on Regular Cab; requires available Chevytec spray-on bedliner with logo on LT and LTZ)	-	}	0	0	0
Floor mats – front and rear, vinyl (WT requires available color-keyed carpeting) – front and rear, carpeted	þ.	•	•	•	-
Instrument cluster – 6-gauge with speedometer, fuel level, engine temperature, tachometer, voltage and oil pressure	•	•	•	•	•
Keyless Open and Start (LT requires available Convenience Package)	-	-	0	•	•
Memory settings – recalls two presets for power driver seat and exterior mirrors	-	-	-	•	•
Mirror – rearview, manual day/night – rearview, auto-dimming (WT, Custom and LT require available outside power-adjustable, power-folding and manual-extending vertical trailering mirrors) – rearview, auto-dimming with partial video display of cargo bed (requires available Bed View	•	•	•	•	•
Camera') (Double Cab and Crew Cab) - Rear Camera Mirror¹ (WT requires available WT Convenience Package; Custom requires available Custom Convenience Package; LT requires available Convenience Package or Advanced Trailering Package; LTZ and High Country require available Technology Package)	0	0	0	-	-
Power outlets – front auxiliary, 12-volt – rear auxiliary, 12-volt (LT requires available Convenience Package) – 120-volt (400 watts shared), instrument panel- and bed-mounted (WT requires available WT Convenience Package; Custom requires available Custom Convenience Package;	•	-	•	•	•
LT requires available Convenience Package II)	0	0	0	•	•
Rear Seat Reminder ⁴ (Double Cab and Crew Cab)	3	Y	•	•	•
Remote Keyless Entry (WT requires available WT Convenience Package)	•	/•		_	-

¹ Safety or driver assistance features are no substitute for the driver's responsibility to operate the vehicle in a safe manner. Read the vehicle Owner's Manual for important feature limitations and information. 2 Chevrolet Infotainment System functionality varies by model. Full functionality requires compatible Bluetooth and smartphone, and USB connectivity for some devices. 3 When you select a monthly plan within 30 days of activating your 1-month trial, you'll receive the next 2 months of the plan you select at no additional charge when you associate an approved payment method on file to your account and authorize recurring payments for your service plan. The amount and frequency of each recurring payment is based upon the service(s) and payment interval(s) you select from the options provided. After the trial expires, OnStar will automatically bill your payment method monthly at then-current standard monthly rates. Plans containing 4G LTE data will be billed every 30 days by AT&T. You may cancel at any time by pushing your blue OnStar button or calling 1-888-466-7827. May not be combined with other offers or retroactively applied. Offer subject to change. 4 Does not detect people or items. Always check rear seat before exiting.





¹ Chevrolet Infotainment System functionality varies by model. Full functionality requires compatible Bluetooth and smartphone, and USB connectivity for some devices. 2 Go to my.chevrolet.com/learnAbout/bluetooth to find out which phones are compatible with the vehicle. Full Bluetooth feature functionality varies by device, model and software version. 3 Vehicle user interface is a product of Apple and its terms and privacy statements apply. Requires compatible at a colorable and compatible Android smartphone. Data plan rates apply. Requires compatible at g.co/androidauto/requirements.

5 Functionality is subject to limitations and varies by vehicle, infotainment system and location. Select service plan required. Certain Alexa Skills require account linking to use. Visit onstar.com for additional details. 6 Third-party trademarks are the property of their respective third-party owners and used under agreement. Requires active service plan and paid AT&T vehicle data plan. Visit onstar.com for details and limitations. 7 Map coverage available in the United States, Puerto Rico and Canada. 8 Connected Navigation and Real-time Points of Interest (POI) only available on properly equipped vehicles. Requires paid plan or trial. Map coverage available in the United States, Puerto Rico and Canada. Visit onstar.com for details and limitations. 9 Not compatible with all devices. 10 If you decide to continue service after your trial, your selected subscription plan will automatically renew thereafter. You will be charged at then-current rates. Fees and taxes apply. To cancel you must call SiriusXM at 1-866-635-2349. See SiriusXM Customer Agreement for complete terms at siriusxm.com. All fees and programming subject to change. 11 When you select a monthly plan within 30 days of activating your 1-month trial, you'll receive the next 2 months of the plan you select at monthing and treat plans on the plan you associate an approved payment method on file to your account and authorize recurring payments for your service plan. The

SPECIAL EDITIONS



Alaskan Snow Plow Special Edition!

• STANDARD O AVAILABLE - NOT AVAILABLE	TM	CUSTOM	5	LTZ	HIGH COUNTRY
MECHANICAL	1	\			
Alaskan Snow Plow Special Edition (4x4 models) Snow Plow Prep/Camper Package, 18" high-gloss Black aluminum wheels (PTW), Chevytec spray-on bedliner with logo, roof marker lamps² and Alaskan decal (replaces standard 4x4 bed-mounted decal); LT includes rubberized-vinyl floor covering; 2500 HD WT and LT include LT275/70R18 mud-terrain tires	0	-	0	-	-
Snow Plow Prep/Camper Package (4x4 models)	þ	0	0	0	0
Power feed for roof emergency light, pass-through dash grommet, 220-amp alternator and skid plates and increased front GAWR (not available with Heavy-Duty Front Spring/Camper Package) (LTZ requires available Chevytec spray-on bedliner with logo; 3500 HD High Country SRW requires available Z71 Off-Road Package))			

¹ Snow plow upfit from an independent supplier. Equipment from independent suppliers is not covered by the GM New Vehicle Limited Warranty. GM is not responsible for the safety or quality of independent supplier alterations. 2 Restriction applies in California. See dealer for more information.

SPECIAL EDITIONS (CONTINUED)



Midnight Edition.



Carhartt Edition.

Return To Models

STANDARD O AVAILABLE - NOT AVAILABLE

	MOT			H INTRY
M	.sno	5	LTZ	HG

0

EXTERIOR

Midnight Edition (Crew Cab 4x4 models)

Black Chevrolet lettered grille bar, Black grille inserts, bowtie emblem and Z71 badge, Black skid plate, Black Silverado, trim level and tonnage badging, Black bowtie emblem on steering wheel, Black hood vent surround, high-gloss Black-painted mirror caps and front and rear bumpers, 18" high-gloss Black aluminum wheels (PTW), LT275/70R18 mud-terrain tires, Chevytec spray-on bedliner with logo and 4-inch round Black assist steps (dealer-installed); LT includes high-intensity LED reflector headlamps, outside power-adjustable, power-folding and manual-extending vertical trailering mirrors with heated upper glass, auto-dimming driver side upper glass, puddle lamps, perimeter lighting and auxiliary lighting and interior auto-dimming rearview mirror; LTZ includes Black window beltline moldings and painted door handles (not available with Z71 Off-Road and Protection Package, Z71 Chrome Sport Edition, Z71 Sport Edition, pickup bed delete, any chrome assist steps or any accessory wheels; LT not available with Alaskan Snow Plow Special Edition or Texas Edition; LTZ not available with LTZ Premium Package, LTZ Texas Edition or LTZ Premium Texas Edition) (requires Black exterior color and Jet Black interior color; 3500 HD requires SRW; LT requires available All Star Edition and Z71 Off-Road Package)

Carhartt® Edition (2500 HD Crew Cab 4x4)

Mosaic Black Metallic Chevrolet lettered grille bar, chrome grille inserts with Black Z71 badges, Black skid plate, Black beltline moldings, Black bowtie emblem on steering wheel, body-color mirror caps, door handles, and front and rear bumpers, Black hood vent surround, Carhartt badging on doors and tailgate, Carhartt exterior pinstriping, Carhartt interior trim (including stitching and seat panels), Carhartt embroidered head restraints, all-weather floor liners with Carhartt logo, soft roll-up tonneau cover with Carhartt logo, roof marker lamps, 20" 10-spoke machined-aluminum wheels with Grazen Metallic-painted accents (Q86), LT275/65R20 all-terrain tires, Black Chevytec spray-on bedliner with logo, Safety Alert Seat¹ and 4-inch round Black assist steps (dealer-installed) (not available in the state of California or with Midnight Edition, Z71 Off-Road and Protection Package, Z71 Chrome Sport Edition, Z71 Sport Edition, LTZ Premium Package, LTZ Texas Edition, LTZ Premium Texas Edition, pickup bed delete, any chrome assist steps or any accessory wheels) (requires available LTZ Plus Package, LTZ Convenience Package II, Safety Package II, Z71 Off-Road Package and Mosaic Black Metallic exterior color)

1 Safety or driver assistance features are no substitute for the driver's responsibility to operate the vehicle in a safe manner. Read the vehicle Owner's Manual for important feature limitations and information.

SPECIAL EDITIONS (CONTINUED)



Z71 Chrome Sport Edition.



Z71 Sport Edition.

Return To Models

• STANDARD • AVAILABLE - NOT AVAILABLE

	TOM			T NTR
M	.sno	5	LTZ	HIGH

0

0

EXTERIOR (CONTINUED)

Z71 Chrome Sport Edition (Crew Cab 4x4 models)

Body-color Chevrolet lettered grille bar, Black mesh grille with chrome accents and Z71 badge, chrome skid plate, body-color front and rear bumpers, LT275/65R20 all-terrain tires and Chevytec spray-on bedliner with logo (available with Summit White or Black exterior colors; 3500 HD requires SRW); LT includes 20"10-spoke machined-aluminum wheels with Grazen Metallic-painted accents (Q86), high-intensity LED reflector headlamps, outside power-adjustable, power-folding and manual-extending vertical trailering mirrors with heated upper glass, auto-dimming driver side upper glass, puddle lamps, perimeter lighting and auxiliary lighting, interior auto-dimming rearview mirror, stainless steel window beltline moldings, chrome door handles, mirror caps and hood vent, and 4-inch round chrome assist steps (dealer-installed); LTZ includes 20"6-spoke polished-aluminum wheels (RTH) and 6-inch rectangular chrome assist steps (not available with Midnight Edition, Z71 Off-Road and Protection Package, Z71 Sport Edition, pickup bed delete or accessory wheels; LT not available with Alaskan Snow Plow Special Edition; LTZ not available with Carhartt® Edition, LTZ Premium Package or LTZ Premium Texas Edition) (LT requires available All Star Edition or Texas Edition and Z71 Off-Road Package; LTZ requires available LTZ Plus Package or LTZ Texas Edition and Z71 Off-Road Package)

Z71 Sport Edition (Crew Cab 4x4 models)

Body-color Chevrolet lettered grille bar, Black grille inserts with Z71 badge, Black bowtie emblems, body-color front and rear bumpers, Black skid plate, Black Silverado, trim level and tonnage badging, Black bowtie emblem on steering wheel, Black hood vent surround, high-gloss Black-painted mirror caps and door handles, 18" high-gloss Black aluminum wheels (PTW), LT275/70R18 mud-terrain tires, Chevytec spray-on bedliner with logo and 4-inch round Black assist steps (dealer-installed) (available with Summit White, Red Hot or Northsky Blue Metallic exterior colors); LT includes high-intensity LED reflector headlamps and outside power-adjustable, power-folding and manual-extending vertical trailering mirrors with heated upper glass, auto-dimming driver side upper glass, puddle lamps, perimeter lighting and auxiliary lighting and interior auto-dimming rearview mirror; LTZ includes Black window beltline moldings (not available with Midnight Edition, Z71 Off-Road and Protection Package, Z71 Chrome Sport Edition, pickup bed delete, any chrome assist steps or any accessory wheels; LT not available with Alaskan Snow Plow Special Edition or Texas Edition; LTZ not available with Carhartt Edition, LTZ Premium Package, LTZ Texas Edition or LTZ Premium Texas Edition) (requires Jet Black interior color; 3500 HD requires SRW; LT requires available All Star Edition and Z71 Off-Road Package; LTZ requires available LTZ Plus Package and Z71 Off-Road Package)

AVAILABLE PACKAGES



Z71 Off-Road Package.

● STANDARD ○ AVAILABLE - NOT AVAILABLE

	M	CUSTO	5	LTZ	HIGH COUNT
MECHANICAL					
Advanced Trailering Package	-	-	0	•	•
$Hitch \ Guidance \ with \ Hitch \ View; Advanced \ Trailering \ System \ with \ Trailering \ App^2 \ and \ HD \ Rear \ Vision \ Camera; LT \ includes \ Chevrolet \ Infotainment \ 3 \ Plus \ system^3 \ with \ 8-inch \ diagonal \ HD \ color \ touch-screen \ and \ Sirius \ XM^{\otimes} \ with \ 360L^4 \ 3-month \ trial \ subscription$					
Max Trailering Package (3500 HD Regular Cab DRW 2WD)	0	-	-	-	-
Heavy-Duty Front Spring/Camper Package, 17" forged polished-aluminum wheels (RS7) and Gooseneck/5th Wheel Package; not available with pickup bed delete (requires available Duramax 6.6L Turbo-Diesel V8 engine, WT Convenience Package and integrated trailer brake controller; does not include Chevytec spray-on bedliner and pre-drilled hole covers)					
Gooseneck/5th Wheel Package	0	0	0	0	-
Gooseneck/5th Wheel Prep Package; WT and Custom include integrated trailer brake controller and Chevytec spray-on bedliner with logo; LTZ includes Chevytec spray-on bedliner with logo and Bed View Camera¹ (Regular Cab WT requires available WT Convenience Package)					
Gooseneck/5th Wheel Prep Package	0	0	0	0	0
Hitch platform to accept gooseneck or 5th-wheel hitch; includes hitch platform with tray to accept ball, stamped bed holes with removable caps installed and bed-mounted 7-pin trailer harness (WT, Custom, LT and LTZ require available Gooseneck/5th Wheel Package)					
Heavy-Duty Front Spring/Camper Package (not available with Snow Plow Prep/Camper Package)	0	0	0	0	0
Z71 Off-Road Package (4x4 models)	0	_	0	0	0
Off-Road suspension with off-road tuned twin-tube Rancho® shocks, Hill Descent Control and skid plates; Z71 fender badge replaces standard 4x4 bed-mounted decal on WT, LT and LTZ; LT and LTZ include Z71 grille logo; 2500 HD WT and LT include LT265/70R17E all-terrain tires (not available on DRW models)					
EXTERIOR					
Duramax and Appearance Package (2500 HD Crew Cab 4x4)	_	-	0	-	-
20"10-spoke machined-aluminum wheels with Grazen Metallic-painted accents (Q86), LT275/65R20 all-terrain tires, chrome recovery hooks ⁵ and 4-inch round chrome assist steps (dealer-installed) (not available with Midnight Edition, Z71 Off-Road and Protection Package, Z71 Chrome Sport Edition, Z71 Sport Edition, pickup bed delete or any other assist steps) (requires available Duramax 6.6L Turbo-Diesel V8 engine)					
Z71 Off-Road and Protection Package (4x4 models)	-	-	0	0	-
Z71 Off-Road Package, Chevytec spray-on bedliner with logo and all-weather floor liners with Z71 logo; 2500 HD LT includes 18" machined-aluminum wheels with Silver-painted accents (PYV) and LT275/70R18E all-terrain tires; LTZ includes 20" 6-spoke polished-aluminum wheels (RTH) and LT275/65R20 all-terrain tires (not available on DRW models; LT requires Double Cab or Crew Cab)					
<u> </u>					

Σ

Return To Models

1 Safety or driver assistance features are no substitute for the driver's responsibility to operate the vehicle in a safe manner. Read the vehicle Owner's Manual for important feature limitations and information. 2 Available on select Apple and Android devices. Service availability, features and functionality vary by vehicle, vehicle equipment, trim level, device and the plan you are enrolled in. Some features may require a working electrical system. User terms apply. Device data connection required. Visit onstar.com for details and limitations. 3 Chevrolet Infotainment System functionality varies by model. Full functionality requires compatible Bluetooth and smartphone, and USB connectivity for some devices. 4 If you decide to continue service after your trial, your selected subscription plan will automatically renew thereafter. You will be charged at then-current rates. Fees and taxes apply. To cancel you must call SiriusXM at 1-866-635-2349. See SiriusXM Customer Agreement for complete terms at siriusxm.com. All fees and programming subject to change. Certain features require a SiriusXM subscription and the Chevrolet Connected Access plan. See siriusxm.com and onstar.com for details and limitations. 5 To avoid the risk of injury, never use recovery hooks to tow a vehicle. For more information, see the Recovery Hooks section of your Owner's Manual.

AVAILABLE PACKAGES (CONTINUED)

● STANDARD ○ AVAILABLE - NOT AVAILABLE	WT	CUSTOM	5	LTZ	HIGH COUNTRY	
INTERIOR						INTERIOR (CONTINUED)
WT Convenience Package	0	-	-	-	-	Uplevel Rear Seat with Storage Package
$Remote \ Keyless \ Entry, EZ \ Lift \ power lock \ and \ release \ tailgate, deep-tinted \ windows \ behind \ front doors, rear-window \ defogger, \ cruise \ control, \ and \ outside \ power-adjustable, \ manual-folding \ and \ defogger.$						$\label{thm:continuous} Under seat storage, rear in-seat back \ left and \ right storage \ compartments \ and \ center foldout \ arm rest \ with \ two \ cup \ holders \ (LT \ requires \ available \ Leather \ Package)$
manual-extending vertical trailering mirrors with heated upper glass, lower convex mirrors and integrated turn signal indicators; Regular Cab includes power windows with driver						Convenience Package
express-up/-down and passenger express-down and power door locks						Dual-zone automatic climate control, 10-way power driver-seat adjuster with power lumbar
WT Safety Package	0	_	_	_	_	 control, leather-wrapped steering wheel, manual tilt/telescoping steering column, rear-windown defogger, Keyless Open and Start, remote vehicle starter system, unauthorized entry
Lane Change Alert with Side Blind Zone Alert; Rear Cross Traffic Alert; front and rear chrome bumpers and Front and Rear Park Assist¹ (feature will not function on certain models without dealer retrofit; see dealer or window label for details) (requires available WT Convenience Package, 120-volt bed- and instrument panel-mounted power outlets [400 watts shared], integrated trailer brake controller and outside power-adjustable, power-folding and manual-extending heated, auto-dimming vertical trailering mirrors)						theft-deterrent system, LED cargo area lighting in pickup bed, LED fog lamps, rear wheelhouse liners on SRW models (limited availability; see dealer for details), heated driver and front outboard passenger seats (feature will not function on certain models without dealer retrofit; see dealer or window label for details) and heated steering wheel (feature will not function on certain models without dealer retrofit; see dealer or window label for details); Double Cab and Crew Cab include front 40/20/40 split-bench seat with underseat storage, two charge-only USB
Custom Convenience Package	-	0	-	-	-	ports ⁶ in second row, and rear 12-volt auxiliary power outlet
Remote vehicle starter system, rear-window defogger, LED cargo area lighting in pickup bed, EZ Lift power lock and release tailgate, and integrated trailer brake controller						Convenience Package II Instrument panel-mounted 120-volt power outlet and bed-mounted 120-volt power outlet
Custom Value Package	_	0	-	-	-	(400 watts shared), Chevrolet Infotainment 3 Plus system ⁷ with available In-Vehicle Apps,
Custom Convenience Package, Infotainment Package, and outside power-adjustable, power-folding and manual-extending vertical trailering mirrors with heated upper glass, auto-dimming driver side upper glass, puddle lamps, perimeter lighting, auxiliary lighting and interior auto-dimming rearview mirror						SiriusXM® with 360L5.93-month trial subscription, SD card reader, HD Rear Vision Camera; Hitch Guidance with Hitch View¹ and Advanced Trailering System; Double Cab and Crew Cab include Universal Home Remote and power-sliding rear window; Crew Cab includes Cloth Rear Seat with Storage Package (requires available Convenience Package and power-up/-down tailgate with power lock and release or Multi-Flex Tailgate)
Infotainment Package	_	0	-	-	-	Leather Package (Double Cab and Crew Cab)
Up to 3 months of OnStar® Safety & Security coverage; available Wi-Fi® Hotspot; Chevrolet Connected Access, and SiriusXM®5 3-month trial subscription						Jet Black or Gideon leather-appointed front seats; Crew Cab includes Uplevel Rear Seat with Storage Package (requires available Convenience Package II)
Cloth Rear Seat with Storage Package	-	0	0	-	-	Remote Start Package
Rear in-seatback left and right storage compartments and center foldout armrest with						Remote vehicle starter system and rear-window defogger
two cup holders (LT requires available Convenience Package II)						All Star Edition (Double Cab and Crew Cab)
						O D. d d O de to De do

Convenience Package and Safety Package

Return To Models 1 Safety or driver assistance features are no substitute for the driver's responsibility to operate the vehicle in a safe manner. Read the vehicle Owner's Manual for important feature limitations and information. 2 When you select a monthly plan within 30 days of activating your 1-month trial, you'll receive the next 2 months of the plan you select at no additional charge when you associate an approved payment method on file to your account and authorize recurring payments for your service plan. The amount and frequency of each recurring payment is based upon the service(s) and payment interval(s) you select from the options provided. After the trial expires, OnStar will automatically bill your payment method monthly at then-current standard monthly rates. Plans containing 4G LTE data will be billed every 30 days by AT&T. You may cancel at any time by pushing your blue OnStar button or calling 1-888-466-7827. May not be combined with other offers or retroactively applied. Offer subject to change. 3 Service varies with conditions and location. Requires active service and paid AT&T data plan. Visit onstar.com for details and limitations. Availability subject to change. 4 Standard connectivity available only to original purchaser for up to 10 years. Connected Access services are subject to change. Does not include emergency or security services. Diagnostic capabilities vary by model and service plan. Message and data rates may apply. Requires contact method on file and enrollment to receive alerts. Not all issues will deliver alerts. Visit onstar.com for details and limitations. 5 If you decide to continue service after your trial, your selected subscription plan will automatically renew thereafter. You will be charged at then-current rates. Fees and taxes apply. To cancel you must call SiriusXM at 1-866-635-2349. See SiriusXM Customer Agreement for complete terms at siriusxm.com. All fees and programming subject to change. 6 Not compatible with all devices. 7 Chevrolet Infotainment System functionality varies by model, Full functionality requires compatible Bluetooth and smartphone, and USB connectivity for some devices. 8 Third-party trademarks are the property of their respective third-party owners and used under agreement. Requires active service plan and paid AT&T vehicle data plan. Visit onstar.com for details and limitations. 9 Certain features require a SiriusXM subscription and the Chevrolet Connected Access plan. See siriusxm.com and onstar.com for details and limitations.

CUSTOM

AVAILABLE PACKAGES (CONTINUED)

● STANDARD ○ AVAILABLE - NOT AVAILABLE	WT	CUSTOM	5	LTZ	HIGH COUNTRY
INTERIOR (CONTINUED)					
Texas Edition (Double Cab and Crew Cab) Convenience Package, Safety Package and Texas Edition badging (available only in Texas and surrounding states)	-	-	0	-	-
Safety Confidence Package	0	0	_	-	-
Automatic Emergency Braking; Forward Collision Alert; steering wheel-mounted audio and phone controls, and Driver Information Center with 4.2-inch diagonal color display; WT includes cruise control (not available with pickup bed delete)					
Safety Package ¹	-	-	0	0	-
Lane Change Alert with Side Blind Zone Alert, Rear Cross Traffic Alert and Front and Rear Park Assist¹ (feature will not function on certain models without dealer retrofit; see dealer or window label for details) (LT requires available Convenience Package and outside power-adjustable, power-folding and manual-extending vertical trailering mirrors with heated upper glass, auto-dimming driver side upper glass, puddle lamps, perimeter lighting and auxiliary lighting; not available with pickup bed delete)					
LTZ Convenience Package	-	-	-	0	-
Front center floor console with USB ports; SD card reader and auxiliary input jack, power-sliding rear window, Universal Home Remote, power-up/-down tailgate with power lock and release, LED cargo area lighting in pickup bed, and heated and ventilated front bucket seats (feature will not function on certain models without dealer retrofit; see dealer or window label for details)					
LTZ Convenience Package II	-	-	-	0	-
Chevrolet Infotainment 3 Premium system³ with Navigation⁴ and additional memory for available In-Vehicle Apps; 7-speaker Bose premium audio system with Richbass subwoofer, HD Surround Vision¹ with two trailer camera provisions, Bed View Camera¹ and wireless charging⁶ (requires available LTZ Convenience Package and Safety Package)					
LTZ Plus Package	-	-	-	0	-
LTZ Convenience Package and Safety Package (not available with LTZ Premium Package, LTZ Texas Edition or pickup bed delete)					

	MT	CUSTOM	5	LTZ	HIGH
INTERIOR (CONTINUED)					
LTZ Premium Package	-	-	-	0	-
LTZ Convenience Package, LTZ Convenience Package II, Safety Package, Safety Package II, Technology Package, 20" 6-spoke polished-aluminum wheels (RTH) and LT275/65R20 all-terrain tires (not available with LTZ Plus Package, LTZ Texas Edition or pickup bed delete; not available on DRW models)					
LTZ Texas Edition	-	-	-	0	-
LTZ Convenience Package, Safety Package and Texas Edition badging (available only in Texas and surrounding states; not available with LTZ Plus Package, LTZ Premium Package or pickup bed delete)					
LTZ Premium Texas Edition	-	-	-	0	_
LTZ Convenience Package, LTZ Convenience Package II, Safety Package, Safety Package II, Technology Package, 20" 6-spoke polished-aluminum wheels (RTH), LT275/65R20 all-terrain tires and Texas Edition badging (available only in Texas and surrounding states; not available with LTZ Plus Package, LTZ Premium Package, LTZ Texas Edition or pickup bed delete; not available on DRW models)					
Technology Package	-	-	-	0	0
Rear Camera Mirror¹ and Head-Up Display; LTZ includes enhanced Driver Information Center (not available with pickup bed delete) (LTZ requires available LTZ Convenience Package II and Safety Package II; High Country requires available Safety Package II)					
Safety Package II ¹	-	-	-	0	0
Forward Collision Alert, Lane Departure Warning, Automatic Emergency Braking, IntelliBeam, Following Distance Indicator and Safety Alert Seat (LTZ requires available Safety Package)					
High Country Deluxe	-	-	-	-	0
Safety Package II, Technology Package and Gooseneck/5th Wheel Package					

Return To Models

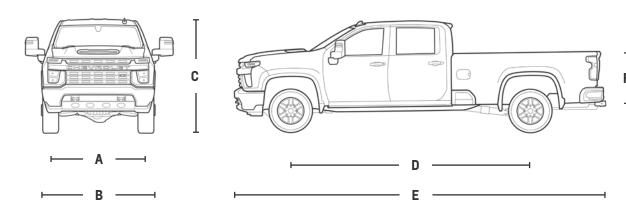
1 Safety or driver assistance features are no substitute for the driver's responsibility to operate the vehicle in a safe manner. Read the vehicle Owner's Manual for important feature limitations and information. 2 Not compatible with all devices. 3 Chevrolet Infotainment System functionality varies by model. Full functionality requires compatible Bluetooth and smartphone, and USB connectivity for some devices. 4 Map coverage available in the United States, Puerto Rico and Canada. 5 Third-party trademarks are the property of their respective third-party owners and used under agreement. Requires active service plan and paid AT&T vehicle data plan. Visit onstar.com for details and limitations. 6 The system wirelessly charges one compatible mobile device. Some phones have built-in wireless charging technology and others require a special adaptor/back cover. To check for phone or other device compatibility, see my.chevrolet.com/learn or consult your carrier.

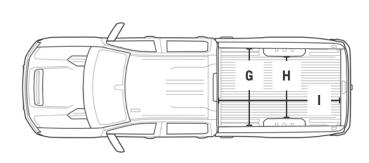
MAXIMUM CAPACITIES

Fuel tank (approximate) 36 gallons 28 gallons – Diesel Cargo volume¹ 83.5 cubic feet – Long Bed Barbara Standard Bed Barbara Standard Bed Barbara Standard Bed Barbara Standard Bed Barbara Bed Barbara Standard Bed Ba

DIMENSIONS

		<i>></i>	
	REGULAR CAB	DOUBLE CAB	CREW CAB
A - Front track	68.1"	68.1 <mark>"</mark>	68.1"
B - Width	81.2" – SRW 96.8" – DRW	81.2" - SRW 96.8" - DRW	81.2" – SRW 96.8" – DRW
C – Height	79.9" – 2500 HD 80.2" – 3500 HD DRW 80.9" – 3500 HD SRW	79.8" – 2500 HD Long Bed 80.0" – 2500 HD Standard Bed 80.2" – 3500 HD Long Bed DRW 80.9" – 3500 HD Long Bed SRW	79.7" – 2500 HD Long Bed 79.8" – 2500 HD Standard Bed 80.0" – 3500 HD Long Bed DRW 80.7" – 3500 HD Long Bed SRW 80.9" – 3500 HD Standard Bed
D - Wheelbase	141.5"	149.4" – Standard Bed 162.5" – Long Bed	158.9" – Standard Bed 172.0" – Long Bed
E - Length	235.5"	240.4" – Standard Bed 25 <mark>6.5" – Long Bed</mark>	250.0" – Standard Bed 266.0" – Long Bed
F – Bed height	21.0"	21.0"	21.0"
G – Bed width, wall-to-wall	71.4"	71.4"	71.4"
H - Width between wheelhousings	50.5"	51.8" – Standard Bed <mark>50.5" – Long Bed</mark>	51.8" – Standard Bed 50.5" – Long Bed
I – Bed length at floor	98.3"	82.3" – Standard Bed 98.3" – Long Bed	82.3" – Standard Bed 98.3" – Long Bed
Reartrack	68.3" – SRW 75.0" – DRW	68.3" – SRW 75.0" – DRW	68.3" – SRW 75.0" – DRW
Head room (front/rear)	43.1"/-	43.0"/39.9"	43.0"/40.1"
Leg room (front/rear)	44.5"/-	44.5"/35.2"	44.5"/43.4"
Shoulder room (front/rear)	66.1"/-	66.0"/64.9"	66.0"/65.3"
Hip room (front/rear)	60.9"/-	6 <mark>1.2"/60.2"</mark>	61.2"/60.2"





¹ Cargo and load capacity limited by weight and distribution.

ACCESSORIES









 $\underline{1}$ To avoid the risk of injury, never use recovery hooks to tow a vehicle. See the Owner's Manual for more information. $\underline{2}$ Chevrolet Accessories are dealer-installed and covered by the GM 3-year/36,000-mile (whichever comes first) New Vehicle Limited Warranty when ordered with your new Silverado. See your dealer for details.



EVERY STEP OF THE WAY.

You may be discovering Chevrolet through a personalized online shopping experience or enjoying every year of vehicle ownership. Either way, we're committed to providing the tools and programs you need to help you get the most out of your journey.

Build & Price >

Create your perfect Chevrolet from start to finish.

Chevy MyWay1>

Engage in a real-time virtual video experience with a Chevy product specialist.

Chevrolet Complete Care >

Enjoy an owner benefit program that provides excellent service and support from day one.

Discover My Chevrolet Rewards² >

Unlock a world of appreciation that's all about you and your Chevrolet. Start earning and redeeming today.

Chevy Truck Legends >

Honoring our dependable, long-lasting trucks and the people who keep them going strong.

Limited Warranty Coverage >

Discover all the ways Chevrolet is committed to providing an excellent ownership experience.









GM, the GM logo, Chevrolet, the Chevrolet logo, and the slogans. emblems, vehicle model names, vehicle body designs and other marks appearing in this brochure are the trademarks and/or service marks of General Motors, its subsidiaries, affiliates or licensors. ©2022 OnStar LLC. All rights reserved. Sirius, XM, SiriusXM and all related marks and logos are trademarks of Sirius XM Radio Inc. Amazon, Alexa and all related marks are trademarks of Amazon.com. Inc. or its affiliates. The Bluetooth word mark is a registered trademark owned by Bluetooth SIG, Inc., and any use of such mark by Chevrolet is under license. Bose is a registered trademark of the Bose Corp.

©2022 General Motors. All rights reserved. March 2022

FIND NEW ROADS"

CHEVROLET.COM

1 Chevy MyWay is available to anyone over 18 in the United States to access and experience via chevrolet.com/myway. 2 Must be 18 years or older. Points may be earned and redeemed only at GM entities, My Chevrolet Rewards participating dealers or third party retailers in the United States (excluding Puerto Rico, the U.S. Virgin Islands or Guam). Points are not earned on taxes, fees or body shop repair orders and expire without further notice upon Member Account deactivation. Visit myChevroletrewards.com to view My GM Rewards Terms & Conditions.